# Infond Funds FACT SHEETS

Infond Dividendni

**Infond Evropa** 

Infond Globalni delniški

Infond Globalni uravnoteženi

Infond Kratkoročne obveznice - EUR

Infond Naložbeni cilj 2040

Infond Razviti trgi

Infond Surovine in energija

Infond Trgi v razvoju

**Infond ZDA** 

Infond Družbeno odgovorni

Infond Globalni defenzivni

Infond Globalni fleksibilni

**Infond Kitajska** 

**Infond Megatrendi** 

Infond Obvezniški - EUR

**Infond Select** 

Infond Tehnologija

Infond Zdravstvo

**Infond Funds** 

**March 2025** 

www.infond.si

PERFORMANCE - 1 YR

-3,34%

+56,09%

PERFORMANCE - 5 YR

### Infond Umbrella Fund

# Infond Dividendni, developed market equity subfund

#### Investment policy

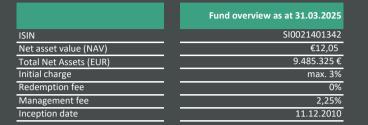
The sub-fund systematically selects investments in companies that regularly pay dividends.

The investment objective of the sub-fund does not include promoting environmental or social characteristics or sustainable investments, nor does it consider the EU criteria for environmentally sustainable economic activities. The sub-fund avoids investments in activities deemed harmful to society, such as thermal coal, tobacco, and operations related to controversial weapons.

#### Suitable for

The subfund is suitable for investors who are willing to assume higher risk and invest over the long term.

Top 10 Holdings as at 31.03.2025	ISIN	%
GEA GROUP	DE0006602006	3,06
CENTRICA	GB00B033F229	3,03
CISCO SYSTEMS	US17275R1023	2,96
TENARIS	LU2598331598	2,95
PAYCHEX	US7043261079	2,86
SINGAPORE EXCHANGE	SG1J26887955	2,86
FASTENAL	US3119001044	2,80
COSTCO WHOLESALE	US22160K1051	2,77
SNAP-ON	US8330341012	2,76
ORACLE CORP JAPAN	JP3689500001	2,76



#### The summary risk indicate

1	2	3	4	5	6	7	
<ul> <li>Iowe</li> </ul>	er risk	sk higher risk 🕨					

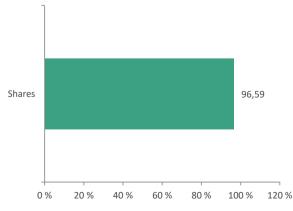
The risk indicator is based on the assumption that investor holds the fund for at least 5 years.

The summary risk indicator is a guide to the level of risk of this product compared to other products. It shows how likely it is that the product will lose money because of movements in the markets or because we are not able to pay you.

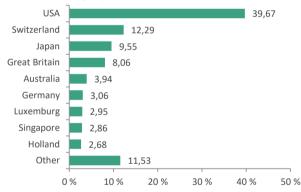
We have classified the fund as 4 out of 7, which is a medium risk class. The summary risk indicator is based on an estimate of the magnitude of fluctuations in the value of the asset unit. Depending on the fund's operations in the future, the summary risk indicator may change. The lowest category does not mean a risk-free investment. The Fund does not use any protection for future market performance, so you may lose all or part of your investment.



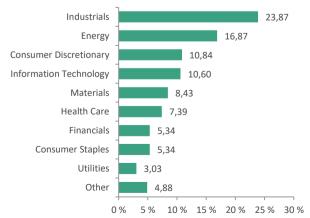
**Asset allocation** 



Geographic allocation



#### Sector allocation



SAVA INFOND, DRUŽBA ZA UPRAVLJANJE, D.O.O. Ulica Eve Lovše 7, 2000 Maribor

www.infond.si

PERFORMANCE - 1 YR

+11,30%

PERFORMANCE - 3 YR



### Infond Umbrella Fund

# Infond Družbeno odgovorni, developed markets equity subfund

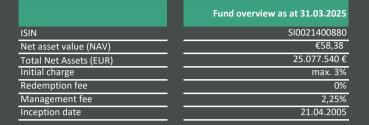
#### Investment policy

The subfund primarily invests in stocks and equity target funds, with a regional focus predominantly on developed markets. It is a SFDR Article 8 complied, so it selects shares of globally recognized companies that meet both financial criteria and socially responsible business practices in line with the ESG strategy of Infond Družbeno odgovorni (Sustainability Investment Policy, www.infond.si).

#### Suitable for

The subfund is suitable for investors who are willing to assume higher risk and invest over the long term.

Top 10 Holdings as at 31.03.2025	ISIN	%
VENTAS	US92276F1003	4,06
ZURICH INSURANCE	CH0011075394	3,60
STRYKER	US8636671013	3,43
ASTRAZENECA	GB0009895292	3,12
ELV US	US0367521038	2,89
BOOKING HOLDINGS	US09857L1089	2,89
KINSALE CAPITAL	US49714P1084	2,87
MICROSOFT	US5949181045	2,49
APPLE	US0378331005	2,46
TAIWAN SEMICONDUCTOR	US8740391003	2,45



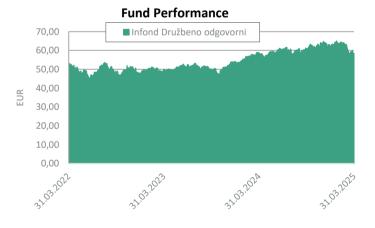
#### The summary risk indicator

1	2	3	4	5	6	7
Iowe	er risk			hig	her risk	

The risk indicator is based on the assumption that investor holds the fund for at least 5 years.

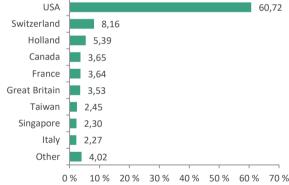
The summary risk indicator is a guide to the level of risk of this product compared to other products. It shows how likely it is that the product will lose money because of movements in the markets or because we are not able to pay you.

We have classified the fund as 4 out of 7, which is a medium risk class. The summary risk indicator is based on an estimate of the magnitude of fluctuations in the value of the asset unit. Depending on the fund's operations in the future, the summary risk indicator may change. The lowest category does not mean a risk-free investment. The Fund does not use any protection for future market performance, so you may lose all or part of your investment.

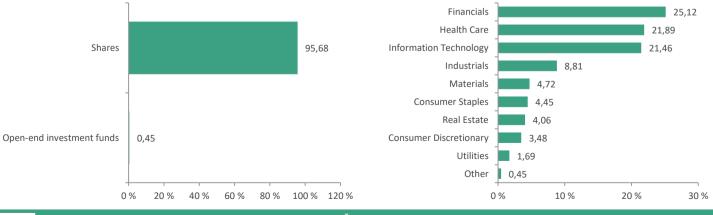




Geographic allocation



Sector allocation



SAVA INFOND, DRUŽBA ZA UPRAVLJANJE, D.O.O. Ulica Eve Lovše 7, 2000 Maribor

+2,93%

PERFORMANCE - 3 YR +**20,13%**  www.infond.si

+70,36%

### Infond Umbrella Fund

# Infond Evropa, equity subfund

#### Investment policy

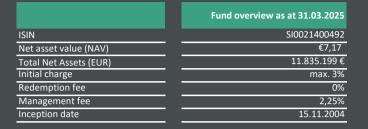
The subfund invests at least 85% of its assets in stocks and shares or units of equity target funds, with a regional focus on Europe. It has no sectoral limitations. It qualifies as a product under Article 8 of the SFDR Regulation, as it promotes environmental and social characteristics, considering that the companies it invests in adhere to good governance practices. The subfund is not obligated to invest in sustainable investments under the SFDR and will not include investments that consider the EU criteria for environmentally sustainable economic activities.

#### Suitable for

The subfund is suitable for investors who are willing to assume higher risk and invest over the long term.

Top 10 Holdings as at 31.03.2025	ISIN	%
SAP	DE0007164600	5,63
RHEINMETALL	DE0007030009	4,90
ASML HOLDING	NL0010273215	4,58
BNP PARIBAS	FR0000131104	4,04
THALES	FR0000121329	3,98
INTESA SANPAOLO	IT0000072618	3,97
ING GROEP	NL0011821202	3,88
DEUTSCHE BOERSE AG	DE0005810055	3,61
MUENCHENER RUECKVERSICHERUNG	DE0008430026	3,15
NOVARTIS	CH0012005267	3,09

**Fund Performance** 



#### The summary risk indicator

1	2	3	4	5	6	7
◄ lowe	er risk			hig	her risk	

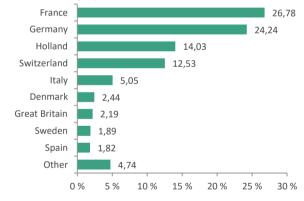
The risk indicator is based on the assumption that investor holds the fund for at least 5 years.

The summary risk indicator is a guide to the level of risk of this product compared to other products. It shows how likely it is that the product will lose money because of movements in the markets or because we are not able to pay you.

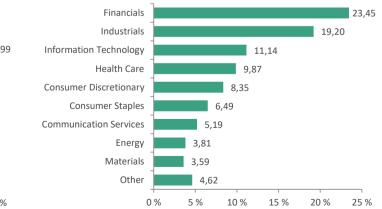
We have classified the fund as 4 out of 7, which is a medium risk class. The summary risk indicator is based on an estimate of the magnitude of fluctuations in the value of the asset unit. Depending on the fund's operations in the future, the summary risk indicator may change. The lowest category does not mean a risk-free investment. The Fund does not use any protection for future market performance, so you may lose all or part of your investment.

8.00 Infond Evropa 7,00 6,00 5,00 4,00 3.00 2,00 1,00 0,00 31.03.2025 31.03.2022 32.03.2023 32.03.2020 Asset allocation Shares 93.99 Open-end investment funds 1,72 100 % 0% 20 % 40 % 60 % 80 %

**Geographic allocation** 



#### Sector allocation



SAVA INFOND, DRUŽBA ZA UPRAVLJANJE, D.O.O. Ulica Eve Lovše 7, 2000 Maribor Tel: 02 229 74 40, Fax: 02 229 74 89; E: info@infond.si

#### MONTHLY REPORT as at 31.03.2025

PERFORMANCE - 1 YR

### PERFORMANCE - 3 YR +1,88%

www.infond.si

+13,47%

#### Infond Umbrella Fund

+2,30%

# Infond Globalni defenzivni, mixed subfund

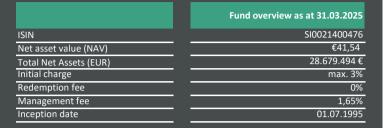
#### Investment policy

A global mixed defensive subfund with an emphasis on lower volatility and investment stability. Up to 35% of its assets are invested in global equities with no sectoral limitations. As a product aligned with Article 8 of the SFDR Regulation, it promotes environmental and social characteristics, considering that the companies it invests in adhere to good governance practices. The subfund is not obligated to invest in sustainable investments under the SFDR and will not include investments that consider the EU criteria for environmentally sustainable economic activities.

#### Suitable for

The subfund is suitable for investors who are willing to assume modest risk and invest over the long term.

Top 10 Holdings as at 31.03.2025	ISIN	%
SIJ - SIJ8	SI0032104489	3,41
REPUBLIC OF SERBIA - SERBIA 1.5	XS2015296465	2,69
REPUBLIC OF ITALY - BTPS 3	IT0005365165	2,48
WELLS FARGO - WFC 1.375	XS1400169931	2,41
REPUBLIKA SLOVENIJA - SLOREP 1.5	SI0002103487	2,37
ERSTE BANK - ERSTBK 0.875	AT0000A2GH08	2,37
FRANCE - FRTR 0.5	FR0013407236	2,25
REPUBLIC OF HUNGARY - REPHUN 1.125	XS2161992198	2,25
ROMANIA - ROMANI 2.875	XS1420357318	2,24
FRANCE - FRTR 4.5	FR0010773192	2,17

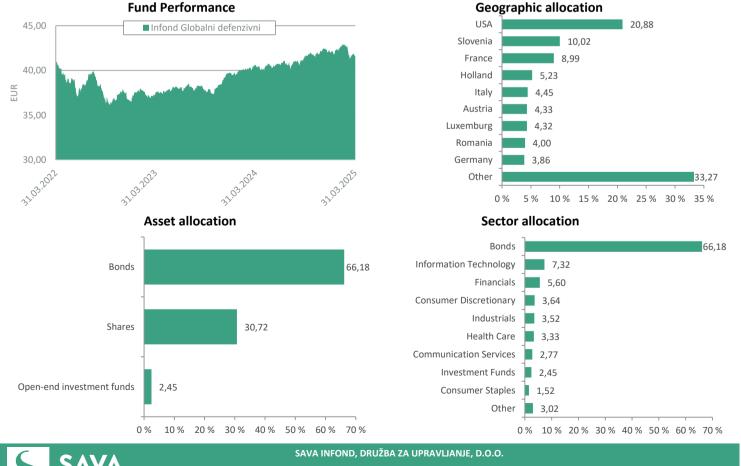


#### The summary risk indicator

1	2	3	4	5	6	7
◀ lowe	r risk			highe	r risk 🕨	

The risk indicator is based on the assumption that investor holds the fund for at least 3 years. The summary risk indicator is a guide to the level of risk of this product compared to other products. It shows how likely it is that the product will lose money because of movements in the markets or because we are not able to pay you.

We have classified the fund as 3 out of 7, which is a medium-low risk class. The summary risk indicator is based on an estimate of the magnitude of fluctuations in the value of the asset unit. Depending on the fund's operations in the future, the summary risk indicator may change. The lowest category does not mean a risk-free investment. The Fund does not use any protection for future market performance, so you may lose all or part of your investment.



Ulica Eve Lovše 7, 2000 Maribor

Tel: 02 229 74 40, Fax: 02 229 74 89; E: info@infond.si

www.infond.si

+76,16%

+5,88%

# +17,93%

### Infond Umbrella Fund

# Infond Globalni delniški, equity subfund

#### Investment policy

Infond Globalni delniški is a global equity subfund, that invests in equities issued by companies worldwide with no sectoral limitation. At least 20 % of its assets is invested in developing countries

As a product aligned with Article 8 of the SFDR Regulation, it promotes environmental and social characteristics, considering that the companies it invests in adhere to good governance practices. The sub-fund is not obligated to invest in sustainable investments under the SFDR and will not include investments that consider the EU criteria for environmentally sustainable economic activities.

#### Suitable for

The subfund is suitable for investors who are willing to assume higher risk and invest over the long term.

Top 10 Holdings as at 31.03.2025	ISIN	%
META PLATFORMS INC	US30303M1027	3,46
NVIDIA	US67066G1040	3,25
ALPHABET	US02079K3059	2,88
AMAZON	US0231351067	2,85
TAIWAN SEMICONDUCTOR	US8740391003	2,83
MICROSOFT	US5949181045	2,33
ALIBABA GROUP HOLDING	KYG017191142	2,21
TENCENT HOLDINGS	KYG875721634	2,11
APPLE	US0378331005	1,84
MERCADOLIBRE	US58733R1023	1,82

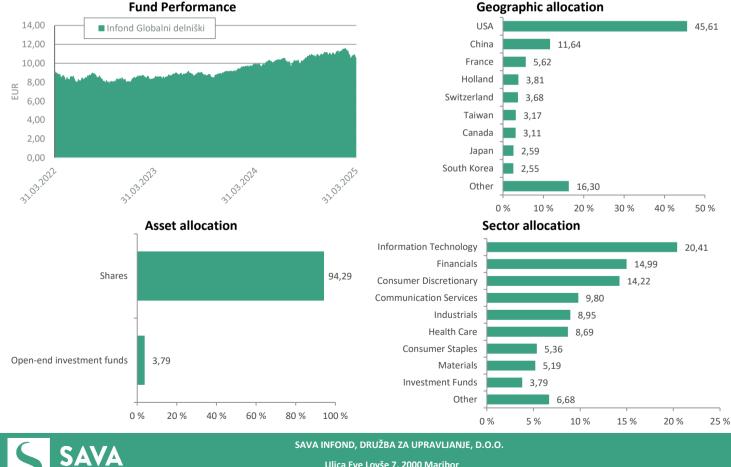
	Fund overview as at 31.03.2025
ISIN	SI0021401136
Net asset value (NAV)	€10,56
Total Net Assets (EUR)	89.410.050€
Initial charge	max. 3%
Redemption fee	0%
Management fee	2,25%
Inception date	10.10.2008

#### The summary risk indicator

1	2	3	4	5	6	7
◀ lowe	r risk			highe	r risk 🕨	

The risk indicator is based on the assumption that investor holds the fund for at least 5 years. The summary risk indicator is a guide to the level of risk of this product compared to other products. It shows how likely it is that the product will lose money because of movements in the markets or because we are not able to pay you.

We have classified the fund as 4 out of 7, which is a medium risk class. The summary risk indicator is based on an estimate of the magnitude of fluctuations in the value of the asset unit. Depending on the fund's operations in the future, the summary risk indicator may change. The lowest category does not mean a risk-free investment. The Fund does not use any protection for future market performance, so you may lose all or part of your investment.





Ulica Eve Lovše 7, 2000 Maribor

Tel: 02 229 74 40, Fax: 02 229 74 89; E: info@infond.si

ns and other charges have not been included in this document and Disclaimer: It should be noted that past perform nance is not a reliable indicator of the future perfo nce of a fund. Individual costs such as fees, commissio would have an adverse impact on returns if they were included. The methodology for calculating the data contained in the monthly report is published on the website www.infond.si.

PERFORMANCE - 1 YR +4,80%

### PERFORMANCE - 3 YR +16,67%

+51,32%

### Infond Umbrella Fund

# Infond Globalni fleksibilni, mixed flexible subfund

#### Investment policy

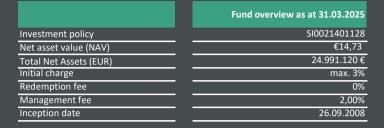
Infond Globalni fleksibilni is global mix flexible subfund of Infond Umbrella Funds. It invests in equities and bonds with niether geografical nor sectoral limitation.

The investment objective of the subfund does not include promoting environmental or social characteristics or sustainable investments, nor does it consider the EU criteria for environmentally sustainable economic activities. The subfund avoids investments in activities deemed harmful to society, such as thermal coal, tobacco, and operations related to controversial woonops.

#### Suitable for

Infond Globalni fleksibilni is geared toward investors who are looking for a mixture of safety, income and capital appreciation. The recommended duration of an investment is at least five years.

Top 10 Holdings as at 31.03.2025	ISIN	%
NVIDIA	US67066G1040	4,21
POZAVAROVALNICA SAVA	SI0021110513	3,02
DEUTCHLAND - DBR 0	DE0001102549	2,96
RHEINMETALL	DE0007030009	2,64
EFSF - EFSF 3.375	EU000A1G0AT6	2,50
NETHERLANDS GOVERNMENT - NETHER 0	NL0015000B11	2,43
FRANCE - FRTR 4.5	FR0010773192	2,35
ASML HOLDING	NL0010273215	2,16
ALPHABET	US02079K3059	2,06
SANOFI - SANFP 1.75	FR0012146801	2,00

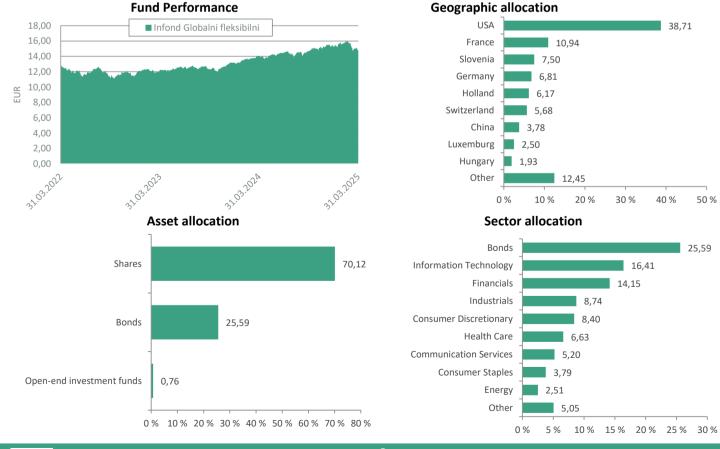


#### The summary risk indicator

1	2	3	4	5	6	7
◀ lowe	r risk			highe	r risk 🕨	

The risk indicator is based on the assumption that investor holds the fund for at least 5 years. The summary risk indicator is a guide to the level of risk of this product compared to other products. It shows how likely it is that the product will lose money because of movements in the markets or because we are not able to pay you.

We have classified the fund as 4 out of 7, which is a medium risk class. The summary risk indicator is based on an estimate of the magnitude of fluctuations in the value of the asset unit. Depending on the fund's operations in the future, the summary risk indicator may change. The lowest category does not mean a risk-free investment. The Fund does not use any protection for future market performance, so you may lose all or part of your investment.



### AVA F O N D

SAVA INFOND, DRUŽBA ZA UPRAVLJANJE, D.O.O. Ulica Eve Lovše 7, 2000 Maribor Tel: 02 229 74 40, Fax: 02 229 74 89; E: info@infond.si

www.infond.si

PERFORMANCE - 1 YR +3,21%

+11,84%

PERFORMANCE - 3 YR

+41,23%

PERFORMANCE - 5 YR

### Infond Umbrella Fund

# Infond Globalni uravnoteženi, mixed subfund

#### Investment policy

Infond Globalni uravnoteženi is the global balanced mixed subfund of the Infond Umbrella Fund. It invests between 35% and 65% of assets in shares and unites of equity target funds without regional or sectoral limitation.

As a product aligned with Article 8 of the SFDR Regulation, it promotes environmental and social characteristics, considering that the companies it invests in adhere to good governance practices. The subfund is not obligated to invest in sustainable investments under the SFDR and will not include investments that consider the EU criteria for environmentally sustainable economic activities

#### Suitable for

110,00 100,00

90.00

80.00

As a mixed subfund, Infond Globalni uravnoteženi is geared toward investors who are looking for a mixture of safety, income and modest capital appreciation. The recommended duration of an investment is at least five years.

Top 10 Holdings as at 31.03.2025	ISIN	%
NVIDIA	US67066G1040	4,36
NETHERLANDS GOVERNMENT - NETHER 0	NL0015000B11	2,96
DEUTCHLAND - DBR 0	DE0001102549	2,93
FRANCE - FRTR 4.5	FR0010773192	2,49
EFSF - EFSF 3.375	EU000A1G0AT6	2,39
EIB - EIB 0.25	XS2189259018	2,30
REPUBLIC OF ITALY - BTPS 2.45	IT0005240350	2,24
REPUBLIC OF SERBIA - SERBIA 1.5	XS2015296465	2,16
EU - EU 0.1	EU000A283867	2,10
BLACKROCK	US09290D1019	2,04

**Fund Performance** 

Infond Globalni uravnoteženi

# Fund overview as at 31.03.2025 Investment policy SI0021400161 Net asset value (NAV) €95,41 Total Net Assets (EUR) 90.591.229 € Initial charge max. 3% Redemption fee 0% Management fee 2,00% Inception date 01.03.1994

#### The summary risk indicator

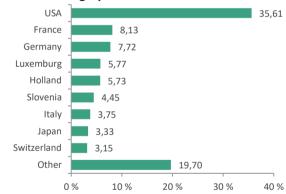


# The risk indicator is based on the assumption that investor holds the fund for at least 5 years.

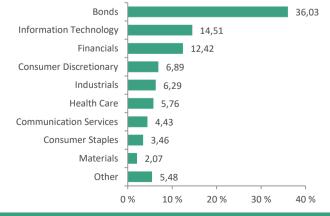
The summary risk indicator is a guide to the level of risk of this product compared to other products. It shows how likely it is that the product will lose money because of movements in the markets or because we are not able to pay you.

We have classified the fund as 3 out of 7, which is a medium-low risk class. The summary risk indicator is based on an estimate of the magnitude of fluctuations in the value of the asset unit. Depending on the fund's operations in the future, the summary risk indicator may change. The lowest category does not mean a risk-free investment. The Fund does not use any protection for future market performance, so you may lose all or part of your investment.

Geographic allocation



Sector allocation

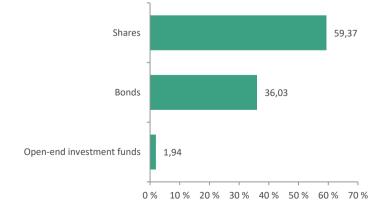


SAVA INFOND, DRUŽBA ZA UPRAVLJANJE, D.O.O. Ulica Eve Lovše 7, 2000 Maribor

Tel: 02 229 74 40, Fax: 02 229 74 89; E: info@infond.si







PERFORMANCE - 3 YR

PERFORMANCE - 5 YR +22,36%

www.infond.si

+35,22%

### Infond Umbrella Fund

# Infond Kitajska, equity subfund

#### Investment policy

Infond Kitajska, equity subfund of Infond Umbrella Fund, invests a minimum of 80% of its net assets in equities issued by companies of the subregion wider China (China, Hong Kong and Taiwan). The investment objective of the sub-fund does not include promoting environmental or social characteristics or sustainable investments, nor does it consider the EU criteria for environmentally sustainable economic activities. The sub-fund avoids investments in activities deemed harmful to society, such as thermal coal, tobacco, and operations related to controversial weapons.

#### Suitable for

The subfund is suitable for investors who are willing to assume higher risk and invest over the long term.

Top 10 Holdings as at 31.03.2025	ISIN	%
TENCENT HOLDINGS	KYG875721634	8,89
ALIBABA GROUP HOLDING	KYG017191142	8,52
JD.COM	KYG8208B1014	7,19
XIAOMI	KYG9830T1067	6,78
BYD	CNE100000296	6,33
TRIP.COM GROUP	KYG9066F1019	4,69
BAIDU	KYG070341048	3,80
HONG KONG EXCHANGES & CLEARING	HK0388045442	3,46
ANTA SPORTS	KYG040111059	3,36
PING AN INSURANCE GROUP	CNE1000003X6	3,31

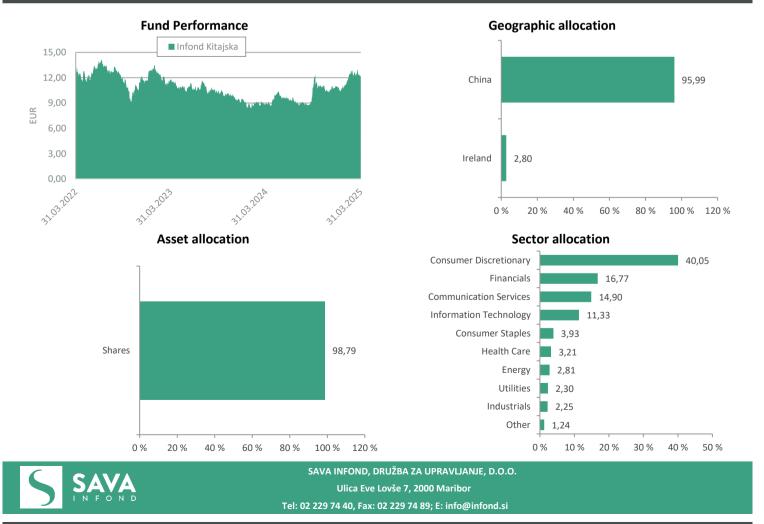
	Fund overview as at 31.03.2025
ISIN	SI0021401433
Net asset value (NAV)	€11,99
Total Net Assets (EUR)	6.642.784€
Initial charge	max. 3%
Redemption fee	0%
Management fee	2,25%
Inception date	16.07.2011

#### The summary risk indicator

Ċ.							
	1	2	3	4	5	6	7
	◀ lowe	r risk			highe	r risk 🕨	

The risk indicator is based on the assumption that investor holds the fund for at least 5 years. The summary risk indicator is a guide to the level of risk of this product compared to other products. It shows how likely it is that the product will lose money because of movements in the markets or because we are not able to pay you.

We have classified the fund as 5 out of 7, which is a medium-high risk class. The summary risk indicator is based on an estimate of the magnitude of fluctuations in the value of the asset unit. Depending on the fund's operations in the future, the summary risk indicator may change. The lowest category does not mean a risk-free investment. The Fund does not use any protection for future market performance, so you may lose all or part of your investment.



+3,56%

PERFORMANCE - 5 YR +3,70%

### Infond Umbrella Fund

# Infond Kratkoročne obveznice - EUR, bond subfund

+3,41%

#### Investment policy

Infond Kratkoročne obveznice - EUR invests a min. of 80% of its net assets in bonds, bond funds and debt securities with average modified duration of portfolio between 1 and 3 years. As a product aligned with Article 8 of the SFDR Regulation, it promotes environmental and social characteristics, considering that the companies it invests in adhere to good governance practices. The sub-fund is not obligated to invest in sustainable investments under the SFDR and will not include investments that consider the EU criteria for environmentally sustainable economic activities.

#### Suitable for

Investors with low risk tolerance or risk averse investors. A typical investment in a shortterm bond fund is at least 1 year.

Top 10 Holdings as at 31.03.2025	ISIN	%
KINGDOM OF SPAIN - SPGB 1.45	ES0000012A89	2,39
KINGDOM OF THE NETHERLANDS - NETHER 0.75	NL0012171458	2,36
FRTR 3.5 04/25/26	FR0010916924	2,28
EIB - EIB 3.5	XS0755873253	2,22
KINGDOM OF SPAIN - SPGB 5.9	ES00000123C7	2,20
REPUBLIC OF LITHUANIA - LITHUN 0.95	XS1619567677	2,20
EU - EU 3.125	EU000A3K4EN5	2,17
REPUBLIC OF ITALY - BTPS 3	IT0005365165	2,13
REPUBLIC OF AUSTRIA - RAGB 1.2	AT0000A1FAP5	2,10
DEUTSCHLAND - DBR 0.5	DE0001102440	2,01

	Fund overview as at 31.03.2025
ISIN	SI0021401532
Net asset value (NAV)	€12,67
Total Net Assets (EUR)	62.013.278€
Initial charge	max. 1,5%
Redemption fee	0%
Management fee	0,40%
Inception date	16.10.2013

#### The summary risk indicator

1	2	3	4	5	6	7
Iowe	er risk			high	er risk 🛛	

The risk indicator is based on the assumption that investor holds the fund for at least 1 year.

The summary risk indicator is a guide to the level of risk of this product compared to other products. It shows how likely it is that the product will lose money because of movements in the markets or because we are not able to pay you.

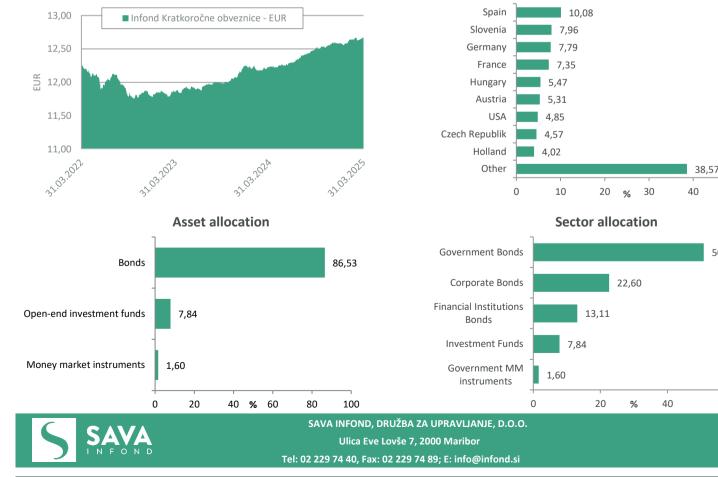
We have classified the fund as 2 out of 7, which is a low risk class. The summary risk indicator is based on an estimate of the magnitude of fluctuations in the value of the asset unit. Depending on the fund's operations in the future, the summary risk indicator may change. The lowest category does not mean a risk-free investment. The Fund does not use any protection for future market performance, so you may lose all or part of your investment.

**Geographic allocation** 

50

50,82

60



#### Fund Performance

-4,71%

www.infond.si

PERFORMANCE - 5 YR +7,75%

Infond Umbrella Fund

PERFORMANCE - 1 YR

-2,98%

# Infond Megatrendi, equity subfund

#### Investment policy

Infond Megatrendi, the equity subfund of the Infond Umbrella Fund, invests in shares of companies whose products and services are part of structural changes in society, the environment, technology and demography (megatrends).

The investment objective of the sub-fund does not include promoting environmental or social characteristics or sustainable investments, nor does it consider the EU criteria for environmentally sustainable economic activities. The sub-fund avoids investments in activities deemed harmful to society, such as thermal coal, tobacco, and operations related to controversial weapons.

#### Suitable for

The subfund is suitable for investors who are willing to assume higher risk and invest over the long term.

Top 10 Holdings as at 31.03.2025	ISIN	%
KINSALE CAPITAL	US49714P1084	4,98
HIMS & HERS HEALTH	US4330001060	4,84
MERCADOLIBRE	US58733R1023	4,79
MICROSTRATEGY	US5949724083	4,43
AMERICAN WATER WORKS	US0304201033	3,93
LAM RESEARCH	US5128073062	3,87
NVIDIA	US67066G1040	3,77
ADYEN	NL0012969182	3,42
TRANSMEDICS	US89377M1099	3,03
SOFITECHNOLOGIES	US83406F1021	2,86

**Fund Performance** 



#### The summary risk indicator



The risk indicator is based on the assumption that investor holds the fund for at least 5

The summary risk indicator is a guide to the level of risk of this product compared to other products. It shows how likely it is that the product will lose money because of movements in the markets or because we are not able to pay you.

We have classified the fund as 5 out of 7, which is a medium-high risk class. The summary risk indicator is based on an estimate of the magnitude of fluctuations in the value of the asset unit. Depending on the fund's operations in the future, the summary risk indicator may change. The lowest category does not mean a risk-free investment. The Fund does not use any protection for future market performance, so you may lose all or part of your investment.

**Geographic allocation** 

6,19

5.83

4,79

2.75

2,75

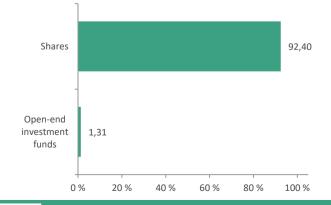
2.38

63.72

40 % 50 % 60 % 70 %

Infond Megatrendi 2.50 2.00 1,50 EUR 1,00 0.50 0.00 32.03.2022 31.03.2024 31.03.2025 32.03.2023





SAVA INFOND, DRUŽBA ZA UPRAVLJANJE, D.O.O.

Ulica Eve Lovše 7, 2000 Maribor

Tel: 02 229 74 40, Fax: 02 229 74 89; E: info@infond.si

Taiwan Denmark 2.09 Australia 1,90

> Other 1.31

> > 0 %

USA

Canada

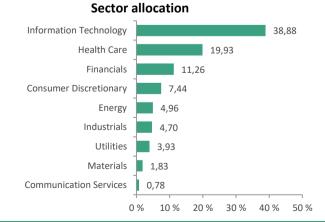
Holland

Argentina

Japan

France

10 % 20 % 30 %



PERFORMANCE - 1 YR +5,60%

### PERFORMANCE - 3 YR +16,98%

www.infond.si

+70,65%

Infond Umbrella Fund

# Infond Naložbeni cilj 2040, target date subfund

#### **Investment policy**

A professionally managed, well-diversified investment portfolio in a single fund. Infond Naložbeni cilj 2040 allocates assets among equity, bond and money market instruments based on its investment strategy.

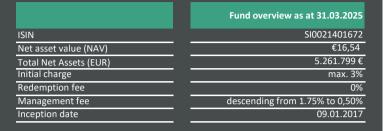
The investment objective of the subfund does not include promoting environmental or social characteristics or sustainable investments, nor does it consider the EU criteria for environmentally sustainable economic activities. The subfund avoids investments in activities deemed harmful to society, such as thermal coal, tobacco, and operations related to controversial weapons.

#### Suitable for

Above all for investors with financial goal targeted around year 2040. On basis of its investment policy the subfund will gradualy turn from perdominantly equity to perdominantly bond subfund as aproaching year 2040.

Top 10 Holdings as at 31.03.2025		%
ISHARES EURO AGGREGATE BOND	IE00B3DKXQ41	4,67
ISHARES CORE EURO GOVERNMENT BOND	IE00B4WXJJ64	4,42
ISHARES EURO CORPORATE BOND EX-FINANCIALS	IE00B4L5ZG21	3,35
ISHARES EUR HIGH YIELD CORP	IE00B66F4759	2,96
MICROSOFT	US5949181045	2,70
NVIDIA	US67066G1040	2,48
APPLE	US0378331005	2,34
SPDR BLOOMBERG BARCLAYS 1-3	IE00B6YX5F63	2,29
AMAZON	US0231351067	2,26
TAIWAN SEMICONDUCTOR	US8740391003	1,55

**Fund Performance** 

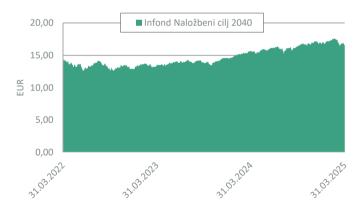


#### The summary risk indicator

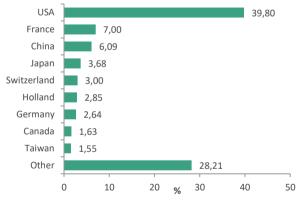
				_		
1	2	3	4	5	6	7
◄ lowe	r risk			highe	r risk 🕨	

The risk indicator is based on the assumption that investor holds the fund for at least 3 years. The summary risk indicator is a guide to the level of risk of this product compared to other products. It shows how likely it is that the product will lose money because of movements in the markets or because we are not able to pay you.

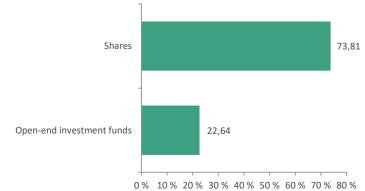
We have classified the fund as 4 out of 7, which is a medium risk class. The summary risk indicator is based on an estimate of the magnitude of fluctuations in the value of the asset unit. Depending on the fund's operations in the future, the summary risk indicator may change. The lowest category does not mean a risk-free investment. The Fund does not use any protection for future market performance, so you may lose all or part of your investment.



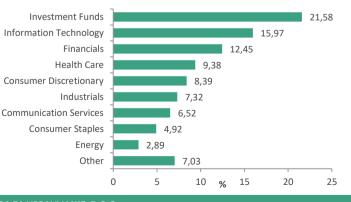
### Geographic allocation



Asset allocation



Sector allocation



SAVA INFOND, DRUŽBA ZA UPRAVLJANJE, D.O.O. Ulica Eve Lovše 7, 2000 Maribor

+0,23%

PERFORMANCE - 3 YR -8,09%

PERFORMANCE - 5 YR -10,51%

### Infond Umbrella Fund

# Infond Obvezniški - EUR, bond subfund

#### Investment policy

Infond Obvezniški - EUR, the bond subfund of Infond Umbrella Funds, invests a minimum of 80% of its net assets in bond funds and debt securities of issuers anywhere in the world, at least 70% are nominated in EURO.

As a product aligned with Article 8 of the SFDR Regulation, it promotes environmental and social characteristics, considering that the companies it invests in adhere to good governance practices. The sub-fund is not obligated to invest in sustainable investments under the SFDR and will not include investments that consider the EU criteria for environmentally sustainable economic activities.

#### Suitable for

Investors with low risk tolerance or risk averse investors

Top 10 Holdings as at 31.03.2025	ISIN	%
BELGIUM KINGDOM - BGB 0.35	BE0000354630	5,35
REPUBLIC OF AUSTRIA - RAGB 3.15	AT0000A33SK7	5,02
FRANCE - FRTR 4.5	FR0010773192	4,82
EU - EU 0.1	EU000A283867	4,76
DEUTCHLAND - DBR 0	DE0001102549	4,69
REPUBLIC OF ITALY - BTPS 2.45	IT0005240350	4,44
EFSF - EFSF 3.375	EU000A1G0AT6	4,44
NETHERLANDS GOVERNMENT - NETHER 0	NL0015000B11	4,32
REPUBLIC OF POLAND - POLAND 3.625	XS2975276143	4,28
ROMANIA - ROMANI 2.875	XS1420357318	4,22

**Fund Performance** 

	Fund overview as at 31.03.2025
ISIN	SI0021401318
Net asset value (NAV)	€11,87
Total Net Assets (EUR)	9.371.164€
Initial charge	max. 1,5%
Redemption fee	0%
Management fee	1,10%
Inception date	14.08.2010

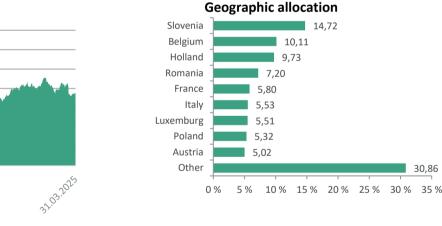
#### The summary risk indicator

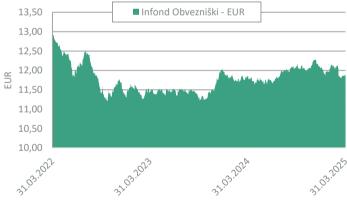
1	2	3	4	5	6	7
◄ lowe	er risk			high	er risk 🛛	>

The risk indicator is based on the assumption that investor holds the fund for at least 3

The summary risk indicator is a guide to the level of risk of this product compared to other products. It shows how likely it is that the product will lose money because of movements in the markets or because we are not able to pay you.

We have classified the fund as 2 out of 7, which is a low risk class. The summary risk indicator is based on an estimate of the magnitude of fluctuations in the value of the asset unit. Depending on the fund's operations in the future, the summary risk indicator may change. The lowest category does not mean a risk-free investment. The Fund does not use any protection for future market performance, so you may lose all or part of your investment

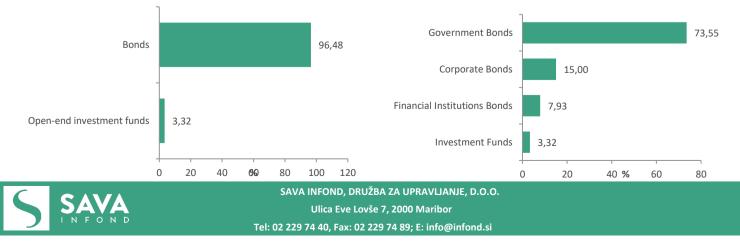






#### Sector allocation

30,86



PERFORMANCE - 3 YR +19,35% www.infond.si

+85,18%

### Infond Umbrella Fund

+4,02%

# Infond Razviti trgi, developed markets equity subfund

#### Investment policy

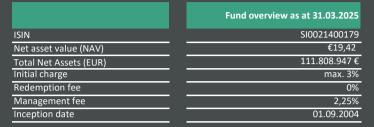
Infond Razviti trgi is an equity subfund of the Infond Umbrella Fund. It invests a minimum of 80% of its net assets in equities issued by companies anywhere in the developed world with no sectoral limitation.

As a product aligned with Article 8 of the SFDR Regulation, it promotes environmental and social characteristics, considering that the companies it invests in adhere to good governance practices. The sub-fund is not obligated to invest in sustainable investments under the SFDR and will not include investments that consider the EU criteria for environmentally sustainable economic activities.

#### Suitable for

The subfund is suitable for investors who are willing to assume higher risk and invest over the long term.

Top 10 Holdings as at 31.03.2025	ISIN	%
MICROSOFT	US5949181045	4,25
APPLE	US0378331005	3,67
NVIDIA	US67066G1040	3,59
AMAZON	US0231351067	3,38
ALPHABET	US02079K3059	2,78
META PLATFORMS INC	US30303M1027	2,08
SALESFORCE	US79466L3024	2,04
JPMORGAN CHASE	US46625H1005	2,03
BROADCOM	US11135F1012	1,80
ISHARES MSCI CANADA ETF	US4642865095	1,62

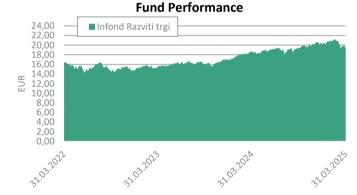


#### The summary risk indicator

1	2	3	4	5	6	7
◀ lowe	r risk			highe	r risk 🕨	

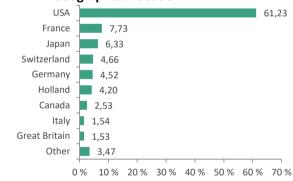
The risk indicator is based on the assumption that investor holds the fund for at least 5 years. The summary risk indicator is a guide to the level of risk of this product compared to other products. It shows how likely it is that the product will lose money because of movements in the markets or because we are not able to pay you.

We have classified the fund as 4 out of 7, which is a medium risk class. The summary risk indicator is based on an estimate of the magnitude of fluctuations in the value of the asset unit. Depending on the fund's operations in the future, the summary risk indicator may change. The lowest category does not mean a risk-free investment. The Fund does not use any protection for future market performance, so you may lose all or part of your investment.

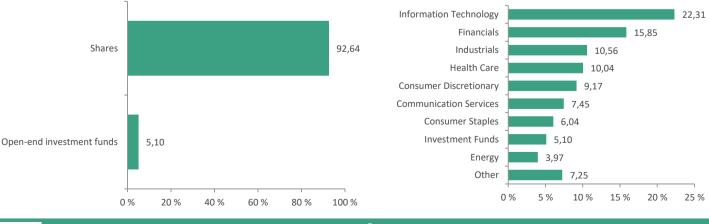




**Geographic allocation** 



Sector allocation



SAVA INFOND, DRUŽBA ZA UPRAVLJANJE, D.O.O. Ulica Eve Lovše 7, 2000 Maribor Tel: 02 229 74 40, Fax: 02 229 74 89; E: info@infond.si

www.infond.si

PERFORMANCE - 1 YR

+16,49%

### Infond Umbrella Fund

# Infond Select, developed market equity subfund

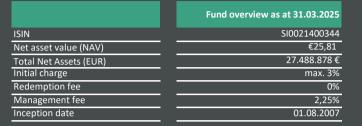
#### Investment policy

Infond Select is a global equity subfund of developed markets. The subfund has no sectoral limitation. Its assets are invested in a focused portfolio of between 25 and 40 high quality business that are potentially positioned for long-term growth. As a product aligned with Article 8 of the SFDR Regulation, it promotes environmental and social characteristics, considering that the companies it invests in adhere to good governance practices. The sub-fund is not obligated to invest in sustainable investments under the SFDR and will not include investments that consider the EU criteria for environmentally sustainable economic activities.

#### Suitable for

The subfund is suitable for investors who are willing to assume higher risk and invest over the long term.

Top 10 Holdings as at 31.03.2025	ISIN	%
MICROSOFT	US5949181045	4,74
AMAZON	US0231351067	4,35
META PLATFORMS INC	US30303M1027	4,07
ALPHABET	US02079K3059	3,90
NVIDIA	US67066G1040	3,83
PINTEREST	US72352L1061	3,75
BLACKROCK	US09290D1019	3,66
SALESFORCE	US79466L3024	3,61
APPLE	US0378331005	3,44
GENERAL ELECTRIC	US3696043013	3,20



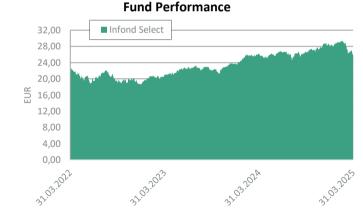
#### The summary risk indicator

1	2	3	4	5	6	7
Iowe	er risk			hig	her risk	

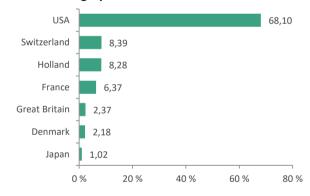
The risk indicator is based on the assumption that investor holds the fund for at least 5 years.

The summary risk indicator is a guide to the level of risk of this product compared to other products. It shows how likely it is that the product will lose money because of movements in the markets or because we are not able to pay you.

We have classified the fund as 4 out of 7, which is a medium risk class. The summary risk indicator is based on an estimate of the magnitude of fluctuations in the value of the asset unit. Depending on the fund's operations in the future, the summary risk indicator may change. The lowest category does not mean a risk-free investment. The Fund does not use any protection for future market performance, so you may lose all or part of your investment.



**Geographic allocation** 





1

0%

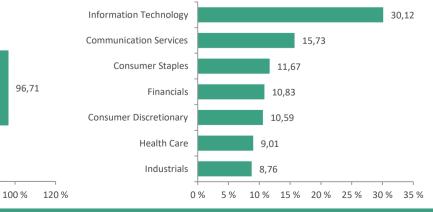
20 %

40 %

60 %

80 %

#### Sector allocation



SAVA INFOND, DRUŽBA ZA UPRAVLJANJE, D.O.O. Ulica Eve Lovše 7, 2000 Maribor

www.infond.si

PERFORMANCE - 1 YR

PERFORMANCE - 3 YR +4,22%

+116,26%

### Infond Umbrella Fund

# Infond Surovine in energija, equity subfund

#### Investment policy

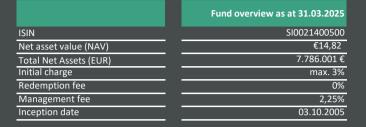
Infond Surovine in energija (Equity Subfund of Infond Umbrella Fund) invests primarily in common stocks and normally invests at least 80% of assets in securities of companies from sectors Energy and Materials, according to GICS classification.

The investment objective of the subfund does not include promoting environmental or social characteristics or sustainable investments, nor does it consider the EU criteria for environmentally sustainable economic activities. The subfund avoids investments in activities deemed harmful to society, such as thermal coal, tobacco, and operations related to controversial weapons.

#### Suitable for

The subfund is suitable for investors who are willing to assume higher risk and invest over the long term.

Top 10 Holdings as at 31.03.2025	ISIN	%
EXXON MOBIL	US30231G1022	9,04
CHEVRON	US1667641005	8,64
LINDE	IE000S9YS762	4,98
DIAMONDBACK ENERGY	US25278X1090	4,37
EOG RESOURCES	US26875P1012	4,11
CONOCO PHILLIPS	US20825C1045	4,10
BP PLC	GB0007980591	4,02
AIR LIQUIDE	FR0000120073	3,37
TOTAL	FR0000120271	3,06
SOUTHERN COPPER CORPORATION	US84265V1052	3,04



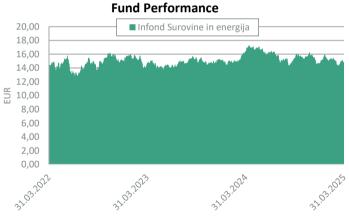
The summary risk indicator

1	2	3	4	5	6	7
◄ lowe	er risk			hig	her risk	►

The risk indicator is based on the assumption that investor holds the fund for at least 5 years.

The summary risk indicator is a guide to the level of risk of this product compared to other products. It shows how likely it is that the product will lose money because of movements in the markets or because we are not able to pay you.

We have classified the fund as 6 out of 7, which is the second-highest risk class. The summary risk indicator is based on an estimate of the magnitude of fluctuations in the value of the asset unit. Depending on the fund's operations in the future, the summary risk indicator may change. The lowest category does not mean a risk-free investment. The Fund does not use any protection for future market performance, so you may lose all or part of your investment.





5,62

20 %

40 %

60 %

80 %

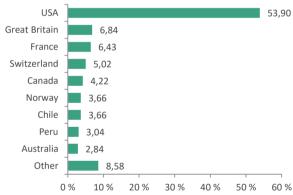
0%

Shares

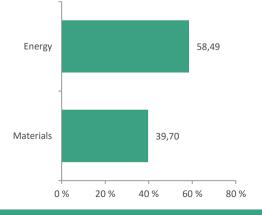
Open-end investment funds

Α





#### Sector allocation



SAVA INFOND, DRUŽBA ZA UPRAVLJANJE, D.O.O. Ulica Eve Lovše 7, 2000 Maribor Tel: 02 229 74 40, Fax: 02 229 74 89; E: info@infond.si

Disclaimer: It should be noted that past performance is not a reliable indicator of the future performance of a fund. Individual costs such as fees, commissions and other charges have not been included in this document and would have an adverse impact on returns if they were included. The methodology for calculating the data contained in the monthly report is published on the website www.infond.si.

100 %

92.57

PERFORMANCE - 3 YR +38,63% www.infond.si

+136,48%

### PERFORMANCE - 1 YR +2,85%

## 70

# Infond Umbrella Fund Infond Tehnologija, equity subfund

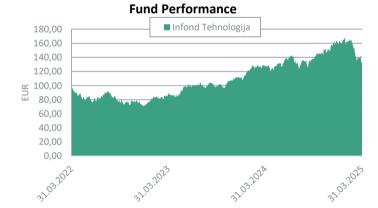
#### Investment policy

Infond Tehnologija, the equity subfund of the Infond Umbrella Fund, invests primarly in equities of companies from IT and IT related companies without geografical limitation. As a product aligned with Article 8 of the SFDR Regulation, it promotes environmental and social characteristics, considering that the companies it invests in adhere to good governance practices. The sub-fund is not obligated to invest in sustainable investments under the SFDR and will not include investments that consider the EU criteria for environmentally sustainable economic activities.

#### Suitable for

The subfund is suitable for investors who are willing to assume higher risk and invest over the long term.

Top 10 Holdings as at 31.03.2025	ISIN	%
NVIDIA	US67066G1040	8,15
BROADCOM	US11135F1012	6,96
SERVICENOW	US81762P1021	6,92
ARISTA NETWORKS	US0404132054	6,75
MICROSOFT	US5949181045	6,69
META PLATFORMS INC	US30303M1027	4,55
AMAZON	US0231351067	4,37
ASML HOLDING	NL0010273215	4,36
APPLE	US0378331005	4,30
ALPHABET	US02079K3059	4,27





20 %

40 %

60 %

0%

	Fund overview as at 31.03.2025
ISIN	SI0021400914
Net asset value (NAV)	€131,50
Total Net Assets (EUR)	207.090.039€
Initial charge	max. 3%
Redemption fee	0%
Management fee	2,25%
Inception date	01.10.2007

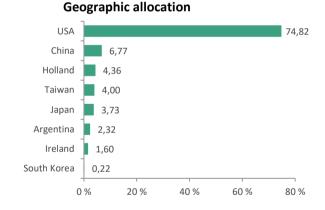
#### The summary risk indicator

1	2	3	4	5	6	7
◄ lowe	er risk			higł	ner risk	

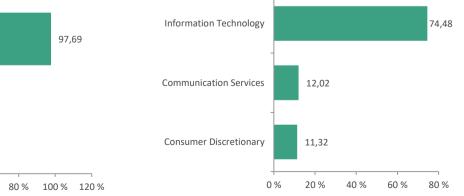
# The risk indicator is based on the assumption that investor holds the fund for at least 5 years.

The summary risk indicator is a guide to the level of risk of this product compared to other products. It shows how likely it is that the product will lose money because of movements in the markets or because we are not able to pay you.

We have classified the fund as 5 out of 7, which is a medium-high risk class. The summary risk indicator is based on an estimate of the magnitude of fluctuations in the value of the asset unit. Depending on the fund's operations in the future, the summary risk indicator may change. The lowest category does not mean a risk-free investment. The Fund does not use any protection for future market performance, so you may lose all or part of your investment.



#### Sector allocation



SAVA INFOND, DRUŽBA ZA UPRAVLJANJE, D.O.O. Ulica Eve Lovše 7, 2000 Maribor

### PERFORMANCE - 3 YR +19,20%

+42,53%

# +14,68%

# Infond Trgi v razvoju, equity subfund

#### Investment policy

Infond Trgi v razvoju (Equity Subfund of Infond Umbrella Fund) invests primarily in equities of companies based in the Emerging markets, without sectoral limitation. The investment objective of the subfund does not include promoting environmental or social characteristics or sustainable investments, nor does it consider the EU criteria for environmentally sustainable economic activities. The subfund avoids investments in activities deemed harmful to society, such as thermal coal, tobacco, and operations related to controversial weapons.

#### Suitable for

The subfund is suitable for investors who are willing to assume higher risk and invest over the long term.

Top 10 Holdings as at 31.03.2025	ISIN	%
TAIWAN SEMICONDUCTOR	US8740391003	6,66
XIAOMI	KYG9830T1067	6,00
TENCENT HOLDINGS	KYG875721634	5,10
ISHARES MSCI TAIWAN INDEX FUND	US46434G7723	3,72
NASPERS	ZAE000325783	3,53
MAKEMYTRIP	MU0295S00016	3,51
ICICI BANK	US45104G1040	3,42
ALIBABA GROUP HOLDING	KYG017191142	3,26
SAMSUNG	US7960508882	3,17
MERCADOLIBRE	US58733R1023	3,07



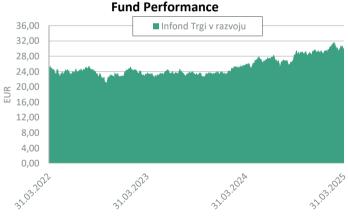
#### The summary risk indicator

1	2	3	4	5	6	7
◄ lowe	er risk			higł	ner risk	

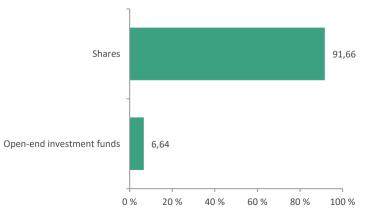
The risk indicator is based on the assumption that investor holds the fund for at least 5 years.

The summary risk indicator is a guide to the level of risk of this product compared to other products. It shows how likely it is that the product will lose money because of movements in the markets or because we are not able to pay you.

We have classified the fund as 5 out of 7, which is a medium-high risk class. The summary risk indicator is based on an estimate of the magnitude of fluctuations in the value of the asset unit. Depending on the fund's operations in the future, the summary risk indicator may change. The lowest category does not mean a risk-free investment. The Fund does not use any protection for future market performance, so you may lose all or part of your investment.



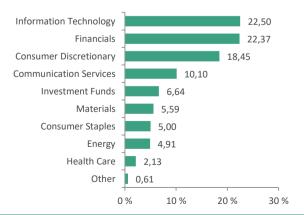
Asset allocation



Sector allocation

6.07

10 %



20 %

30 %

40 %

50 %

SAVA INFOND, DRUŽBA ZA UPRAVLJANJE, D.O.O. Ulica Eve Lovše 7, 2000 Maribor

Tel: 02 229 74 40, Fax: 02 229 74 89; E: info@infond.si

**Geographic allocation** 

7 58

4.67

3.53

3,11

3.07

2,92

10,38

17.24

39.73

China

India

Taiwan

Brazil

Mexico

Other

0 %

Argentina

Saudi Arabia

South Korea

South Africa

www.infond.si

+3,33%

+20,85%

+101,83%

### Infond Umbrella Fund

# Infond ZDA, equity subfund

#### Investment policy

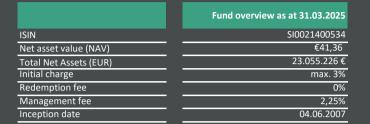
Infond ZDA invests mainly in the shares of companies with the registered office or predominant part of operations in United States of America. The fund has no sectoral limitation.

As a product aligned with Article 8 of the SFDR Regulation, it promotes environmental and social characteristics, considering that the companies it invests in adhere to good governance practices. The sub-fund is not obligated to invest in sustainable investments under the SFDR and will not include investments that consider the EU criteria for environmentally sustainable economic activities.

#### Suitable for

The subfund is suitable for investors who are willing to assume higher risk and invest over the long term.

Top 10 Holdings as at 31.03.2025	ISIN	%
NVIDIA	US67066G1040	5,54
APPLE	US0378331005	5,04
AMAZON	US0231351067	4,47
MICROSOFT	US5949181045	4,28
ALPHABET	US02079K3059	3,47
META PLATFORMS INC	US30303M1027	3,20
SALESFORCE	US79466L3024	2,63
JPMORGAN CHASE	US46625H1005	2,58
APPLIED MATERIALS	US0382221051	2,45
ANALOG DEVICES	US0326541051	2,20



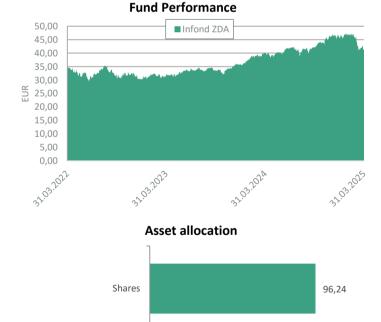
#### The summary risk indicator

1	2	3	4	5	6	7
✓ low	er risk			higher risk 🕨		

# The risk indicator is based on the assumption that investor holds the fund for at least 5 years.

The summary risk indicator is a guide to the level of risk of this product compared to other products. It shows how likely it is that the product will lose money because of movements in the markets or because we are not able to pay you.

We have classified the fund as 5 out of 7, which is a medium-high risk class. The summary risk indicator is based on an estimate of the magnitude of fluctuations in the value of the asset unit. Depending on the fund's operations in the future, the summary risk indicator may change. The lowest category does not mean a risk-free investment. The Fund does not use any protection for future market performance, so you may lose all or part of your investment.



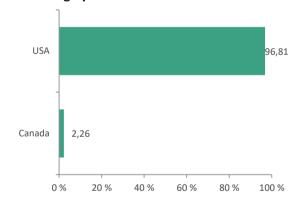
2,83

20 %

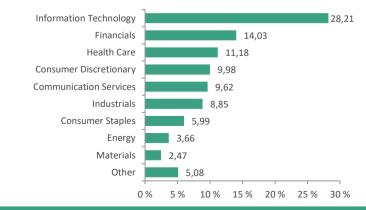
40 %

0%

#### **Geographic allocation**



#### Sector allocation



SAVA INFOND, DRUŽBA ZA UPRAVLJANJE, D.O.O. Ulica Eve Lovše 7, 2000 Maribor <u>Tel: 02 229 74</u> 40, Fax: 02 229 74 89; E: info@infond.si

SAVA

Open-end investment funds

Tel: 02 229 74 40, Fax: 02 229

60 %

80 % 100 % 120 %

-3,07%

PERFORMANCE - 3 YR +4,52% www.infond.si

+42,54%

### Infond Umbrella Fund

# Infond Zdravstvo, equity subfund

#### Investment policy

Infond Zdravstvo, equity subfund of Infond Umbrella fund invests mainly in the shares of sectorally limited portfolios of companies from the Healthcare sector (pharmaceuticals and biotechnology, medical equipment industry...).

As a product aligned with Article 8 of the SFDR Regulation, it promotes environmental and social characteristics, considering that the companies it invests in adhere to good governance practices. The sub-fund is not obligated to invest in sustainable investments under the SFDR and will not include investments that consider the EU criteria for environmentally sustainable economic activities.

#### Suitable for

The subfund is suitable for investors who are willing to assume higher risk and invest over the long term.

Top 10 Holdings as at 31.03.2025	ISIN	%
ELI LILY & CO	US5324571083	8,71
UNITEDHEALTH	US91324P1021	7,57
BOSTON SCIENTIFIC	US1011371077	5,07
INTUITIVE SURGICAL	US46120E6023	4,12
ABBVIE	US00287Y1091	4,04
ABBOTT LABORATORIES	US0028241000	3,99
ASTRAZENECA	GB0009895292	3,87
ROCHE HOLDING	CH0012032048	3,75
MERCK & CO	US58933Y1055	3,40
NOVARTIS	CH0012005267	3,09



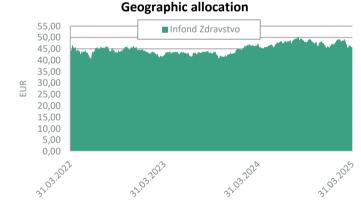
#### The summary risk indicator

1	2	3	4	5	6	7
◄ lowe	er risk			higher risk 🕨		

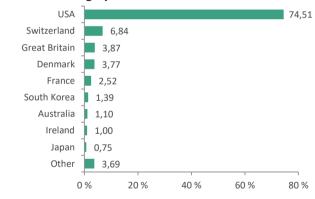
The risk indicator is based on the assumption that investor holds the fund for at least 5 years.

The summary risk indicator is a guide to the level of risk of this product compared to other products. It shows how likely it is that the product will lose money because of movements in the markets or because we are not able to pay you.

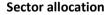
We have classified the fund as 4 out of 7, which is a medium risk class. The summary risk indicator is based on an estimate of the magnitude of fluctuations in the value of the asset unit. Depending on the fund's operations in the future, the summary risk indicator may change. The lowest category does not mean a risk-free investment. The Fund does not use any protection for future market performance, so you may lose all or part of your investment.

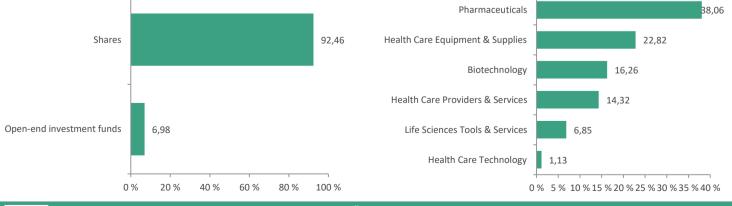


**Geographic allocation** 



#### Asset allocation





SAVA INFOND, DRUŽBA ZA UPRAVLJANJE, D.O.O. Ulica Eve Lovše 7, 2000 Maribor



Please refer to the Prospectus, including the management rules of the Infond Umbrella Fund, and the Key Investor Information Document of each subfund. All documents and information regarding the operations of the Infond Umbrella Fund subfunds are published on the website www.infond.si, under the presentation tabs of each individual subfund in Slovene language.

The subfunds included in the monthly report of the Infond Umbrella Fund are suitable for investors who plan to save in the fund for at least the recommended number of years, are willing to take on certain investment risks, and are aware of the possibility of loss of assets. The funds are intended for investors who have free financial resources and wish to diversify them into various forms of investments. Investors do not need specific knowledge and experience with mutual funds and financial markets to invest in the fund.

The subfunds of the Infond Umbrella Fund are actively managed. The performance is measured against the benchmark index, which is stated in the Key Investor Information Document of each subfund. The fund's investment portfolio is not constrained by the investment structure of the benchmark index, but part of the fund's investments often also constitute a part of the benchmark index.

Past performance does not perdict future returns. The maximum entry fees can reach up to 3%, and the maximum exit fees up to 3%. The mentioned fees reduce the displayed return. Future performance is subject to taxation which depends on the personal situation of each investor, and which may change in the future. What you will get will vary depending on how the market performs and how long you keep the investment.

Sava Infond, družba za upravljanje, d.o.o., Ulica Eve Lovše 7, SI-2000 Maribor.

Tel.:+386 2 229 7440, Mail: info(at)infond.si, www.infond.si. Our languages of communication are Slovene, English and German.