# **Infond Funds**

# **FACT SHEETS**

Infond Družbeno odgovorni Infond Dividendni Infond Globalni defenzivni **Infond Evropa** Infond Globalni fleksibilni Infond Globalni delniški Infond Globalni uravnoteženi Infond Kitajska **Infond Megatrendi** Infond Kratkoročne obveznice - EUR Infond Obvezniški - EUR Infond Naložbeni cilj 2040 **Infond Select Infond Razviti trgi** Infond Tehnologija Infond Surovine in energija Infond Zdravstvo Infond Trgi v razvoju Infond ZDA

Infond Funds May 2025

-3,60%

PERFORMANCE - 3 YR

-4,32%

PERFORMANCE - 5 YR

+29,72%

### Infond Umbrella Fund

# Infond Dividendni, developed market equity subfund

### **Investment policy**

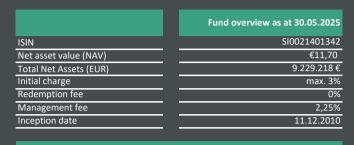
The sub-fund systematically selects investments in companies that regularly pay

The investment objective of the sub-fund does not include promoting environmental or social characteristics or sustainable investments, nor does it consider the EU criteria for environmentally sustainable economic activities. The sub-fund avoids investments in activities deemed harmful to society, such as thermal coal, tobacco, and operations related to controversial weapons.

### uitable for

The subfund is suitable for investors who are willing to assume higher risk and invest over the long term.

Top 10 Holdings as at 30.05.2025	ISIN	%
GEA GROUP	DE0006602006	3,32
CISCO SYSTEMS	US17275R1023	2,96
FASTENAL	US3119001044	2,92
KONE	FI0009013403	2,79
MONDELEZ INTERNATIONAL	US6092071058	2,77
PEPSI	US7134481081	2,70
COCA COLA COMPANY	US1912161007	2,69
UNILEVER	GB00B10RZP78	2,69
NESTLE	CH0038863350	2,59
PROCTER & GAMBLE	US7427181091	2,52





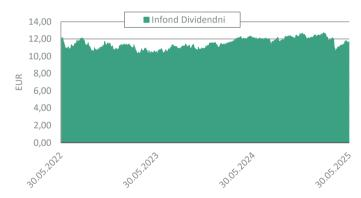


The risk indicator is based on the assumption that investor holds the fund for at least 5 years.

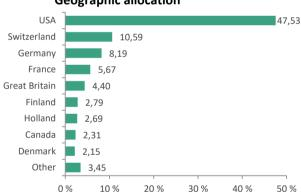
The summary risk indicator is a guide to the level of risk of this product compared to other products. It shows how likely it is that the product will lose money because of movements in the markets or because we are not able to pay you.

We have classified the fund as 4 out of 7, which is a medium risk class. The summary risk indicator is based on an estimate of the magnitude of fluctuations in the value of the asset unit. Depending on the fund's operations in the future, the summary risk indicator may change. The lowest category does not mean a risk-free investment. The Fund does not use any protection for future market performance, so you may lose all or part of your investment.

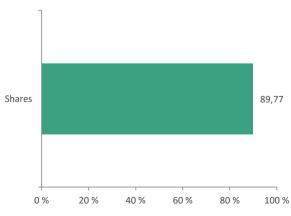
### **Fund Performance**



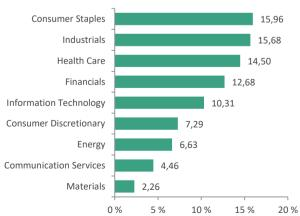
### Geographic allocation



### **Asset allocation**



### Sector allocation





SAVA INFOND, DRUŽBA ZA UPRAVLJANJE, D.O.O.

Ulica Eve Lovše 7, 2000 Maribor

Tel: 02 229 74 40, Fax: 02 229 74 89; E: info@infond.si

-1,15%

PERFORMANCE - 3 YR

+16,85%

PERFORMANCE - 5 YR

+50,72%

### Infond Umbrella Fund

# Infond Družbeno odgovorni, developed markets equity subfund

### **Investment policy**

The subfund primarily invests in stocks and equity target funds, with a regional focus predominantly on developed markets. It is a SFDR Article 8 complied, so it selects shares of globally recognized companies that meet both financial criteria and socially responsible business practices in line with the ESG strategy of Infond Družbeno odgovorni (Sustainability Investment Policy, www.infond.si).

### Suitable for

The subfund is suitable for investors who are willing to assume higher risk and invest over the long term.

Top 10 Holdings as at 30.05.2025	ISIN	%
MICROSOFT	US5949181045	4,56
VENTAS	US92276F1003	3,53
STRYKER	US8636671013	3,51
BOOKING HOLDINGS	US09857L1089	3,44
NVIDIA	US67066G1040	3,07
ASTRAZENECA	GB0009895292	3,07
TAIWAN SEMICONDUCTOR	US8740391003	3,05
AMERICAN WATER WORKS	US0304201033	2,88
FIRST SOLAR	US3364331070	2,61
ZOETIS	US98978V1035	2,60



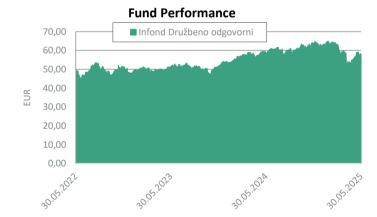
### The summary risk indicator



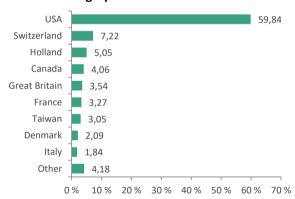
The risk indicator is based on the assumption that investor holds the fund for at least 5 years.

The summary risk indicator is a guide to the level of risk of this product compared to other products. It shows how likely it is that the product will lose money because of movements in the markets or because we are not able to pay you.

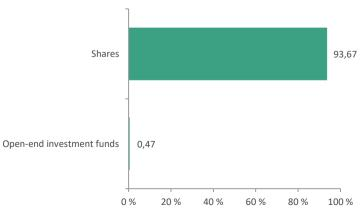
We have classified the fund as 4 out of 7, which is a medium risk class. The summary risk indicator is based on an estimate of the magnitude of fluctuations in the value of the asset unit. Depending on the fund's operations in the future, the summary risk indicator may change. The lowest category does not mean a risk-free investment. The Fund does not use any protection for future market performance, so you may lose all or part of your investment.



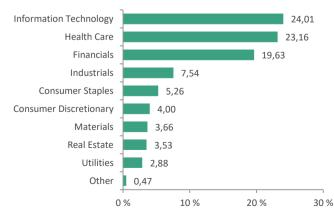
### **Geographic allocation**



### Asset allocation



### **Sector allocation**





SAVA INFOND, DRUŽBA ZA UPRAVLJANJE, D.O.O.

Ulica Eve Lovše 7, 2000 Maribor

+7,31%

PERFORMANCE - 3 YR

+27,91%

PERFORMANCE - 5 YR

+65,07%

Infond Umbrella Fund

# Infond Evropa, equity subfund

### **Investment policy**

The subfund invests at least 85% of its assets in stocks and shares or units of equity target funds, with a regional focus on Europe. It has no sectoral limitations. It qualifies as a product under Article 8 of the SFDR Regulation, as it promotes environmental and social characteristics, considering that the companies it invests in adhere to good governance practices. The subfund is not obligated to invest in sustainable investments under the SFDR and will not include investments that consider the EU criteria for environmentally sustainable economic activities.

### Suitable for

The subfund is suitable for investors who are willing to assume higher risk and invest over the long term.

Top 10 Holdings as at 30.05.2025	ISIN	%
RHEINMETALL	DE0007030009	5,65
SAP	DE0007164600	5,54
ASML HOLDING	NL0010273215	5,08
BNP PARIBAS	FR0000131104	3,99
INTESA SANPAOLO	IT0000072618	3,97
ING GROEP	NL0011821202	3,97
DEUTSCHE BOERSE AG	DE0005810055	3,65
THALES	FR0000121329	3,39
SCHNEIDER ELECTRIC	FR0000121972	3,26
MUENCHENER RUECKVERSICHERUNG	DE0008430026	3,00



### The summary risk indicator

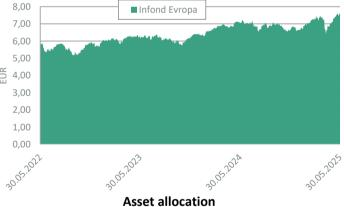


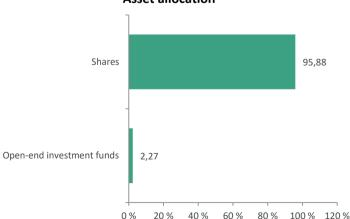
The risk indicator is based on the assumption that investor holds the fund for at least 5 years.

The summary risk indicator is a guide to the level of risk of this product compared to other products. It shows how likely it is that the product will lose money because of movements in the markets or because we are not able to pay you.

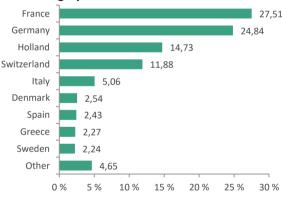
We have classified the fund as 4 out of 7, which is a medium risk class. The summary risk indicator is based on an estimate of the magnitude of fluctuations in the value of the asset unit. Depending on the fund's operations in the future, the summary risk indicator may change. The lowest category does not mean a risk-free investment. The Fund does not use any protection for future market performance, so you may lose all or part of your investment.

# Fund Performance

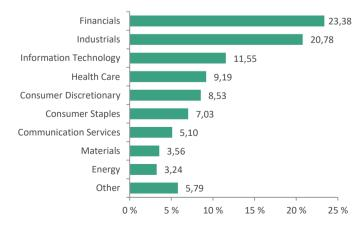




## Geographic allocation



### Sector allocation





SAVA INFOND, DRUŽBA ZA UPRAVLJANJE, D.O.O.

Ulica Eve Lovše 7, 2000 Maribor

+5,00%

PERFORMANCE - 3 YR

+8,13%

**PERFORMANCE - 5 YR** 

+10,49%

### Infond Umbrella Fund

# Infond Globalni defenzivni, mixed subfund

### **Investment policy**

A global mixed defensive subfund with an emphasis on lower volatility and investment stability. Up to 35% of its assets are invested in global equities with no sectoral limitations. As a product aligned with Article 8 of the SFDR Regulation, it promotes environmental and social characteristics, considering that the companies it invests in adhere to good governance practices. The subfund is not obligated to invest in sustainable investments under the SFDR and will not include investments that consider the EU criteria for environmentally sustainable economic activities.

ISIN	
Net asset value (NAV)	
Total Net Assets (EUR)	
Initial charge	
Redemption fee	
Management fee	
Inception date	

Fund overview as at 30.05.2025
SI0021400476
€42,28
27.173.691 €
max. 3%
0%
1,65%
01.07.1995

### Suitable for

45.00

40,00

35.00

EUR

The subfund is suitable for investors who are willing to assume modest risk and invest over the long term.

Top 10 Holdings as at 30.05.2025	ISIN	%
SIJ - SIJ8	SI0032104489	3,80
REPUBLIC OF SERBIA - SERBIA 1.5	XS2015296465	2,86
REPUBLIKA SLOVENIJA - SLOREP 1.5	SI0002103487	2,58
ERSTE BANK - ERSTBK 0.875	AT0000A2GH08	2,50
FRANCE - FRTR 0.5	FR0013407236	2,40
REPUBLIC OF HUNGARY - REPHUN 1.125	XS2161992198	2,37
ROMANIA - ROMANI 2.875	XS1420357318	2,32
FRANCE - FRTR 4.5	FR0010773192	2,26
REPUBILIC OF BULGARIA - BGARIA 2.625	XS1208855889	2,04
REPUBLIC OF ITALY - BTPS 2.45	IT0005240350	1,94

### The summary risk indicator



The risk indicator is based on the assumption that investor holds the fund for at least 3 years. The summary risk indicator is a guide to the level of risk of this product compared to other products. It shows how likely it is that the product will lose money because of movements in the markets or because we are not able to pay you.

We have classified the fund as 3 out of 7, which is a medium-low risk class. The summary risk indicator is based on an estimate of the magnitude of fluctuations in the value of the asset unit. Depending on the fund's operations in the future, the summary risk indicator may change. The lowest category does not mean a risk-free investment. The Fund does not use any protection for future market performance, so you may lose all or part of your investment.

### **Fund Performance**

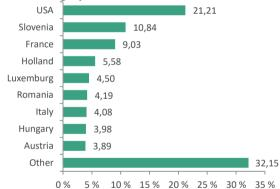
■ Infond Globalni defenzivni



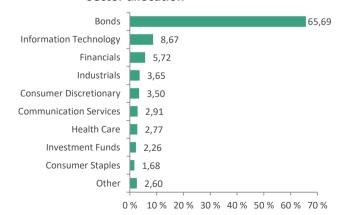
10 %

20 % 30 % 40 % 50 % 60 % 70 %





### **Sector allocation**





SAVA INFOND, DRUŽBA ZA UPRAVLJANJE, D.O.O.

Ulica Eve Lovše 7, 2000 Maribor

+7,24%

PERFORMANCE - 3 YR

+25,53%

PERFORMANCE - 5 YR

+59,18%

### Infond Umbrella Fund

# Infond Globalni delniški, equity subfund

### **Investment policy**

Infond Globalni delniški is a global equity subfund, that invests in equities issued by companies worldwide with no sectoral limitation. At least 20 % of its assets is invested in developing countries

As a product aligned with Article 8 of the SFDR Regulation, it promotes environmental and social characteristics, considering that the companies it invests in adhere to good governance practices. The sub-fund is not obligated to invest in sustainable investments under the SFDR and will not include investments that consider the EU criteria for environmentally sustainable economic activities.

# ISIN Net asset value (NAV) Total Net Assets (EUR) Initial charge Redemption fee Management fee Inception date

Fund overview a	s at 30.05.2025
	SI0021401136
	€10,83
	94.166.032 €
	max. 3%
	0%
	2,25%
	10.10.2008

### Suitable for

The subfund is suitable for investors who are willing to assume higher risk and invest over the long term.

Top 10 Holdings as at 30.05.2025	ISIN	%
NVIDIA	US67066G1040	4,05
ALPHABET	US02079K3059	4,02
MICROSOFT	US5949181045	3,84
TAIWAN SEMICONDUCTOR	US8740391003	3,53
META PLATFORMS INC	US30303M1027	3,52
AMAZON	US0231351067	2,30
MERCADOLIBRE	US58733R1023	2,16
TENCENT HOLDINGS	KYG875721634	1,90
GENERAL ELECTRIC	US3696043013	1,84
AIRBUS	NL0000235190	1,64

### The summary risk indicator

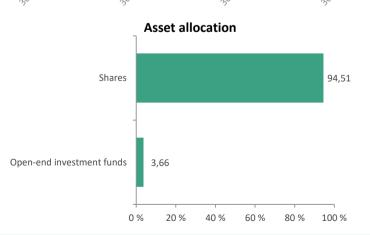


The risk indicator is based on the assumption that investor holds the fund for at least 5 years. The summary risk indicator is a guide to the level of risk of this product compared to other products. It shows how likely it is that the product will lose money because of movements in the markets or because we are not able to pay you.

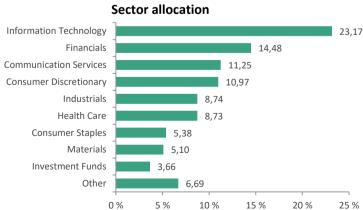
We have classified the fund as 4 out of 7, which is a medium risk class. The summary risk indicator is based on an estimate of the magnitude of fluctuations in the value of the asset unit. Depending on the fund's operations in the future, the summary risk indicator may change. The lowest category does not mean a risk-free investment. The Fund does not use any protection for future market performance, so you may lose all or part of your investment.

# 

**Fund Performance** 



### **Geographic allocation** USA France 5.55 Taiwan Canada Switzerland Holland 3.43 South Korea Japan Other 10 % 20 % 30 % 40 % 50 %





SAVA INFOND, DRUŽBA ZA UPRAVLJANJE, D.O.O.

Ulica Eve Lovše 7, 2000 Maribor

0%

2.00%

+8,43%

+25,94%

+44,80%

### Infond Umbrella Fund

# Infond Globalni fleksibilni, mixed flexible subfund

### **Investment policy**

Infond Globalni fleksibilni is global mix flexible subfund of Infond Umbrella Funds. It invests in equities and bonds with niether geografical nor sectoral limitation.

The investment objective of the subfund does not include promoting environmental or social characteristics or sustainable investments, nor does it consider the EU criteria for environmentally sustainable economic activities. The subfund avoids investments in activities deemed harmful to society, such as thermal coal, tobacco, and operations related to

### Suitable for

Infond Globalni fleksibilni is geared toward investors who are looking for a mixture of safety, income and capital appreciation. The recommended duration of an investment is at least five

Top 10 Holdings as at 30.05.2025	ISIN	%
NVIDIA	US67066G1040	5,67
POZAVAROVALNICA SAVA	SI0021110513	3,38
DEUTCHLAND - DBR 0	DE0001102549	2,92
ALPHABET	US02079K3059	2,44
NETHERLANDS GOVERNMENT - NETHER 0	NL0015000B11	2,40
META PLATFORMS INC	US30303M1027	2,39
EFSF - EFSF 3.375	EU000A1G0AT6	2,37
BROADCOM	US11135F1012	2,33
ASML HOLDING	NL0010273215	2,23
FRANCE - FRTR 4.5	FR0010773192	2,23

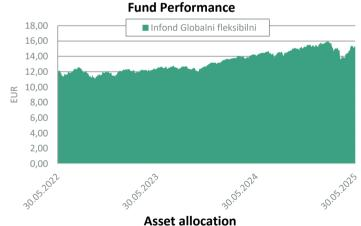


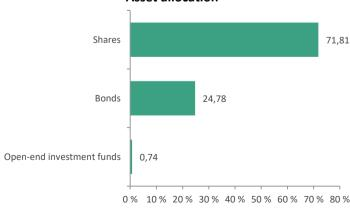
### The summary risk indicator



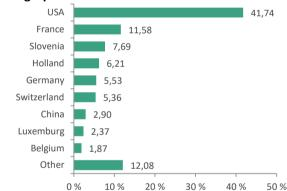
The risk indicator is based on the assumption that investor holds the fund for at least 5 years. The summary risk indicator is a guide to the level of risk of this product compared to other products. It shows how likely it is that the product will lose money because of movements in the markets or because we are not able to pay you.

We have classified the fund as 4 out of 7, which is a medium risk class. The summary risk indicator is based on an estimate of the magnitude of fluctuations in the value of the asset unit. Depending on the fund's operations in the future, the summary risk indicator may change. The lowest category does not mean a risk-free investment. The Fund does not use any protection for future market performance, so you may lose all or part of your investment.

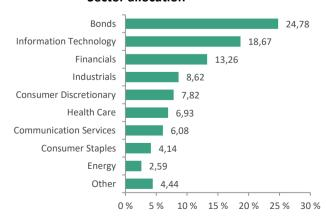




### Geographic allocation



### Sector allocation





SAVA INFOND, DRUŽBA ZA UPRAVLJANJE, D.O.O.

Ulica Eve Lovše 7, 2000 Maribor

+**7**,64%

PERFORMANCE - 3 YR

+20,84%

PERFORMANCE - 5 YR

+34,87%

Infond Umbrella Fund

# Infond Globalni uravnoteženi, mixed subfund

### **Investment policy**

Infond Globalni uravnoteženi is the global balanced mixed subfund of the Infond
Umbrella Fund. It invests between 35% and 65% of assets in shares and unites of equity
target funds without regional or sectoral limitation.

As a product aligned with Article 8 of the SFDR Regulation, it promotes environmental and social characteristics, considering that the companies it invests in adhere to good governance practices. The subfund is not obligated to invest in sustainable investments under the SFDR and will not include investments that consider the EU criteria for environmentally sustainable economic activities.

### Suitable for

As a mixed subfund, Infond Globalni uravnoteženi is geared toward investors who are looking for a mixture of safety, income and modest capital appreciation. The recommended duration of an investment is at least five years.

Top 10 Holdings as at 30.05.2025	ISIN	%
NVIDIA	US67066G1040	5,52
NETHERLANDS GOVERNMENT - NETHER 0	NL0015000B11	2,98
DEUTCHLAND - DBR 0	DE0001102549	2,93
FRANCE - FRTR 4.5	FR0010773192	2,41
META PLATFORMS INC	US30303M1027	2,40
EFSF - EFSF 3.375	EU000A1G0AT6	2,30
EIB - EIB 0.25	XS2189259018	2,29
REPUBLIC OF ITALY - BTPS 2.45	IT0005240350	2,26
BLACKROCK	US09290D1019	2,23
REPUBLIC OF SERBIA - SERBIA 1.5	XS2015296465	2,13



### The summary risk indicator

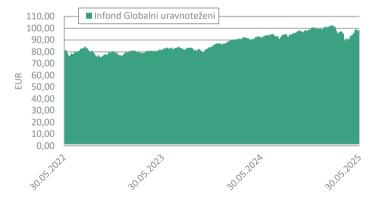


The risk indicator is based on the assumption that investor holds the fund for at least 5 years.

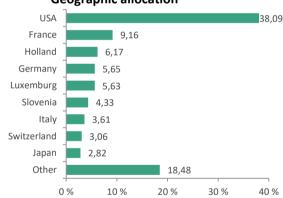
The summary risk indicator is a guide to the level of risk of this product compared to other products. It shows how likely it is that the product will lose money because of movements in the markets or because we are not able to pay you.

We have classified the fund as 3 out of 7, which is a medium-low risk class. The summary risk indicator is based on an estimate of the magnitude of fluctuations in the value of the asset unit. Depending on the fund's operations in the future, the summary risk indicator may change. The lowest category does not mean a risk-free investment. The Fund does not use any protection for future market performance, so you may lose all or part of your investment.

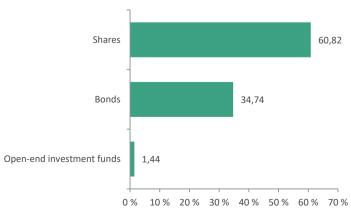
### **Fund Performance**



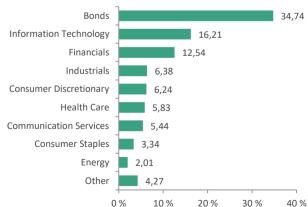
### Geographic allocation



### **Asset allocation**



### **Sector allocation**





SAVA INFOND, DRUŽBA ZA UPRAVLJANJE, D.O.O.

Ulica Eve Lovše 7, 2000 Maribor

PERFORMANCE -

+14,59%

-10,39%

PERFORMANCE - 5 YR

+1,38%

### Infond Umbrella Fund

# Infond Kitajska, equity subfund

### **Investment policy**

Infond Kitajska, equity subfund of Infond Umbrella Fund, invests a minimum of 80% of its net assets in equities issued by companies of the subregion wider China (China, Hong Kong and Taiwan). The investment objective of the sub-fund does not include promoting environmental or social characteristics or sustainable investments, nor does it consider the EU criteria for environmentally sustainable economic activities. The sub-fund avoids investments in activities deemed harmful to society, such as thermal coal, tobacco, and operations related to controversial weapons.

### **Suitable for**

The subfund is suitable for investors who are willing to assume higher risk and invest over the long term.

Top 10 Holdings as at 30.05.2025	ISIN	%
TENCENT HOLDINGS	KYG875721634	8,55
XIAOMI	KYG9830T1067	7,48
ALIBABA GROUP HOLDING	KYG017191142	6,95
BYD	CNE100000296	6,74
JD.COM	KYG8208B1014	4,92
TRIP.COM GROUP	KYG9066F1019	4,33
HONG KONG EXCHANGES & CLEARING	HK0388045442	4,23
ANTA SPORTS	KYG040111059	4,01
PETROCHINA	CNE1000003W8	3,14
BAIDU	KYG070341048	3,12

	Fund overview as at 30.05.2025
ISIN	SI0021401433
Net asset value (NAV)	€11,10
Total Net Assets (EUR)	5.895.161 €
Initial charge	max. 3%
Redemption fee	0%
Management fee	2,25%
Inception date	16.07.2011

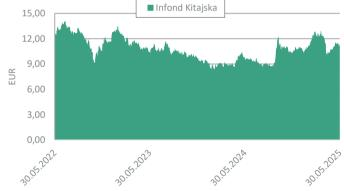
### The summary risk indicator

1	2	3	4	5	6	7
■ lower risk				highe	r risk 🕨	

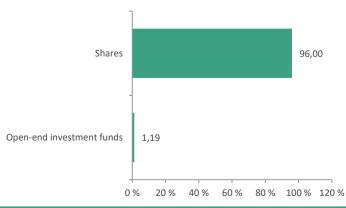
The risk indicator is based on the assumption that investor holds the fund for at least 5 years. The summary risk indicator is a guide to the level of risk of this product compared to other products. It shows how likely it is that the product will lose money because of movements in the markets or because we are not able to pay you.

We have classified the fund as 5 out of 7, which is a medium-high risk class. The summary risk indicator is based on an estimate of the magnitude of fluctuations in the value of the asset unit. Depending on the fund's operations in the future, the summary risk indicator may change. The lowest category does not mean a risk-free investment. The Fund does not use any protection for future market performance, so you may lose all or part of your investment.

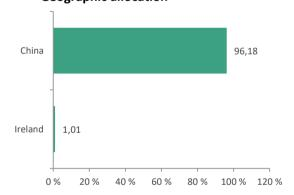
### **Fund Performance**



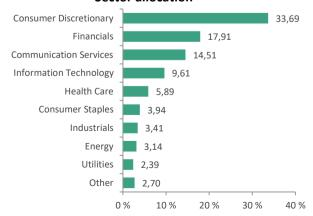
### **Asset allocation**



### **Geographic allocation**



### Sector allocation





SAVA INFOND, DRUŽBA ZA UPRAVLJANJE, D.O.O.

Ulica Eve Lovše 7, 2000 Maribor

PERFORMANCE - 3 YR +5,51%

+4,28%

PERFORMANCE - 5 YR

+3,54%

### Infond Umbrella Fund

# Infond Kratkoročne obveznice - EUR, bond subfund

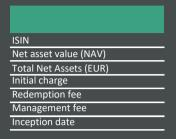
### **Investment policy**

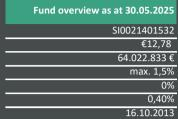
Infond Kratkoročne obveznice - EUR invests a min. of 80% of its net assets in bonds, bond funds and debt securities with average modified duration of portfolio between 1 and 3 years. As a product aligned with Article 8 of the SFDR Regulation, it promotes environmental and social characteristics, considering that the companies it invests in adhere to good governance practices. The sub-fund is not obligated to invest in sustainable investments under the SFDR and will not include investments that consider the EU criteria for environmentally sustainable economic activities.

### Suitable for

Investors with low risk tolerance or risk averse investors. A typical investment in a shortterm bond fund is at least 1 year.

Top 10 Holdings as at 30.05.2025	ISIN	%
FRTR 3.5 04/25/26	FR0010916924	2,94
REPUBLIC OF ITALY - BTPS 4.5	IT0004644735	2,49
SANOFI - SANFP 1.75	FR0012146801	2,36
KINGDOM OF SPAIN - SPGB 1.45	ES0000012A89	2,33
KINGDOM OF THE NETHERLANDS - NETHER 0.75	NL0012171458	2,31
KINGDOM OF SPAIN - SPGB 5.9	ES00000123C7	2,14
EU - EU 3.125	EU000A3K4EN5	2,13
REPUBLIC OF LITHUANIA - LITHUN 0.95	XS1619567677	2,13
EIB - EIB 3.5	XS0755873253	2,10
REPUBLIC OF ITALY - BTPS 3	IT0005365165	2,10





### The summary risk indicator

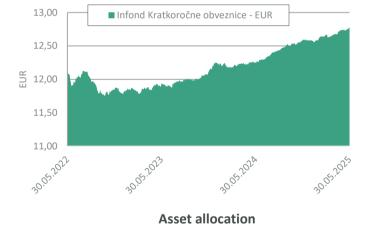
1	2	3	4	5	6	7
■ lower risk				high	er risk 🕽	<b>&gt;</b>

The risk indicator is based on the assumption that investor holds the fund for at least 1

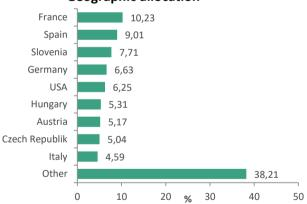
The summary risk indicator is a guide to the level of risk of this product compared to other products. It shows how likely it is that the product will lose money because of movements in the markets or because we are not able to pay you.

We have classified the fund as 2 out of 7, which is a low risk class. The summary risk indicator is based on an estimate of the magnitude of fluctuations in the value of the asset unit. Depending on the fund's operations in the future, the summary risk indicator may change. The lowest category does not mean a risk-free investment. The Fund does not use any protection for future market performance, so you may lose all or part of your

### **Fund Performance**



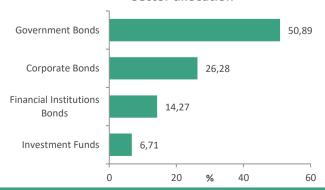
## Geographic allocation





Open-end investment funds 6,71 20 40 % 60 100

### Sector allocation





SAVA INFOND, DRUŽBA ZA UPRAVLJANJE, D.O.O.

Ulica Eve Lovše 7, 2000 Maribor

PERFORMANCE - 3 YR

+14,85%

+36,96%

40.4004

+12,19%

### Infond Umbrella Fund

# Infond Megatrendi, equity subfund

### **Investment policy**

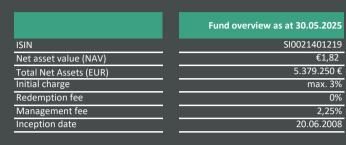
Infond Megatrendi, the equity subfund of the Infond Umbrella Fund, invests in shares of companies whose products and services are part of structural changes in society, the environment, technology and demography (megatrends).

The investment objective of the sub-fund does not include promoting environmental or social characteristics or sustainable investments, nor does it consider the EU criteria for environmentally sustainable economic activities. The sub-fund avoids investments in activities deemed harmful to society, such as thermal coal, tobacco, and operations related to controversial weapons.

### Suitable for

The subfund is suitable for investors who are willing to assume higher risk and invest over the long term.

Top 10 Holdings as at 30.05.2025	ISIN	%
HIMS & HERS HEALTH	US4330001060	5,56
TRANSMEDICS	US89377M1099	4,79
NVIDIA	US67066G1040	4,65
MERCADOLIBRE	US58733R1023	4,62
MICROSTRATEGY	US5949724083	4,54
ADYEN	NL0012969182	4,40
CAMECO	CA13321L1085	3,65
LAM RESEARCH	US5128073062	3,44
TAIWAN SEMICONDUCTOR	US8740391003	3,17
ASML HOLDING	NL0010273215	3,16



### The summary risk indicator

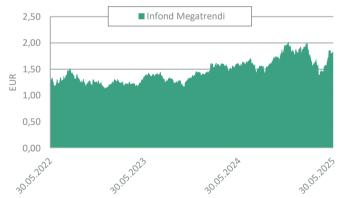


The risk indicator is based on the assumption that investor holds the fund for at least 5 years.

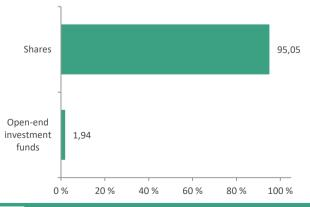
The summary risk indicator is a guide to the level of risk of this product compared to other products. It shows how likely it is that the product will lose money because of movements in the markets or because we are not able to pay you.

We have classified the fund as 5 out of 7, which is a medium-high risk class. The summary risk indicator is based on an estimate of the magnitude of fluctuations in the value of the asset unit. Depending on the fund's operations in the future, the summary risk indicator may change. The lowest category does not mean a risk-free investment. The Fund does not use any protection for future market performance, so you may lose all or part of your investment.

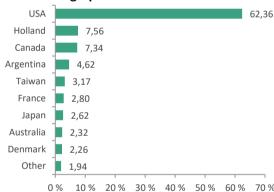
### **Fund Performance**



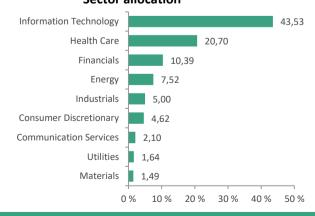
### Asset allocation



### **Geographic allocation**



### Sector allocation





SAVA INFOND, DRUŽBA ZA UPRAVLJANJE, D.O.O.

Ulica Eve Lovše 7, 2000 Maribor

+5,86%

+21,90%

+53,67%

### Infond Umbrella Fund

# Infond Naložbeni cilj 2040, target date subfund

### **Investment policy**

A professionally managed, well-diversified investment portfolio in a single fund. Infond Naložbeni cilj 2040 allocates assets among equity, bond and money market instruments based

The investment objective of the subfund does not include promoting environmental or social characteristics or sustainable investments, nor does it consider the EU criteria for environmentally sustainable economic activities. The subfund avoids investments in activities deemed harmful to society, such as thermal coal, tobacco, and operations related to

### Suitable for

Above all for investors with financial goal targeted around year 2040. On basis of its investment policy the subfund will gradualy turn from perdominantly equity to perdominantly bond subfund as aproaching year 2040.

Top 10 Holdings as at 30.05.2025		%
ISHARES EURO AGGREGATE BOND ESG SRI UCITS ETF	IE00B3DKXQ41	4,61
ISHARES CORE EURO GOVERNMENT BOND	IE00B4WXJJ64	4,36
ISHARES EURO CORPORATE BOND EX-FINANCIALS	IE00B4L5ZG21	3,30
NVIDIA	US67066G1040	3,07
MICROSOFT	US5949181045	3,06
ISHARES EUR HIGH YIELD CORP	IE00B66F4759	2,92
AMAZON	US0231351067	2,24
SPDR BLOOMBERG BARCLAYS 1-3	IE00B6YX5F63	2,24
APPLE	US0378331005	1,95
TAIWAN SEMICONDUCTOR	US8740391003	1,66



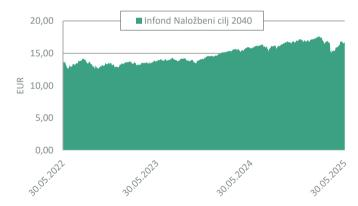
### The summary risk indicator



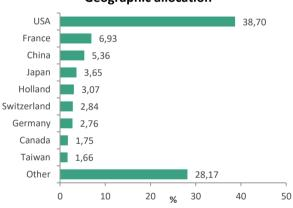
The risk indicator is based on the assumption that investor holds the fund for at least 3 years. The summary risk indicator is a guide to the level of risk of this product compared to other products. It shows how likely it is that the product will lose money because of movements in the markets or because we are not able to pay you.

We have classified the fund as 4 out of 7, which is a medium risk class. The summary risk indicator is based on an estimate of the magnitude of fluctuations in the value of the asset unit. Depending on the fund's operations in the future, the summary risk indicator may change. The lowest category does not mean a risk-free investment. The Fund does not use any protection for future market performance, so you may lose all or part of your investment.

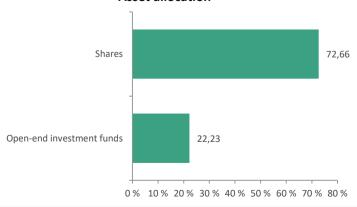
### **Fund Performance**



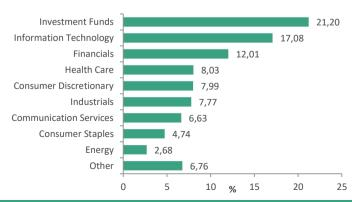
### Geographic allocation



### Asset allocation



### Sector allocation





SAVA INFOND, DRUŽBA ZA UPRAVLJANJE, D.O.O. Ulica Eve Lovše 7, 2000 Maribor

+3,51%

PERFORMANCE - 3 YR

-2,61%

PERFORMANCE - 5 YR

-10,48%

Infond Umbrella Fund

# Infond Obvezniški - EUR, bond subfund

### **Investment policy**

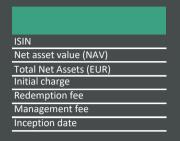
Infond Obvezniški - EUR, the bond subfund of Infond Umbrella Funds, invests a minimum of 80% of its net assets in bond funds and debt securities of issuers anywhere in the world, at least 70% are nominated in EURO.

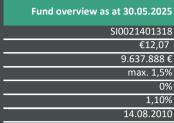
As a product aligned with Article 8 of the SFDR Regulation, it promotes environmental and social characteristics, considering that the companies it invests in adhere to good governance practices. The sub-fund is not obligated to invest in sustainable investments under the SFDR and will not include investments that consider the EU criteria for environmentally sustainable economic activities.

### Suitable for

Investors with low risk tolerance or risk averse investors.

ISIN	%
BE0000354630	5,33
EU000A283867	4,74
DE0001102549	4,69
FR0010773192	4,64
IT0005240350	4,47
NL0015000B11	4,33
EU000A1G0AT6	4,26
XS2975276143	4,24
XS1420357318	4,02
SI0002103487	3,63
	BE0000354630 EU000A283867 DE0001102549 FR0010773192 IT0005240350 NL0015000B11 EU000A1G0AT6 XS2975276143 XS1420357318





### The summary risk indicator

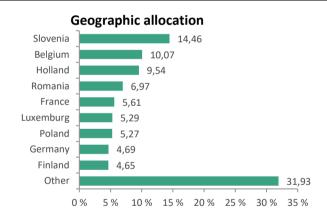
1 2 3	4	5	6	7
✓ lower risk		high	ier risk 🛚	>

The risk indicator is based on the assumption that investor holds the fund for at least 3 years.

The summary risk indicator is a guide to the level of risk of this product compared to other products. It shows how likely it is that the product will lose money because of movements in the markets or because we are not able to pay you.

We have classified the fund as 2 out of 7, which is a low risk class. The summary risk indicator is based on an estimate of the magnitude of fluctuations in the value of the asset unit. Depending on the fund's operations in the future, the summary risk indicator may change. The lowest category does not mean a risk-free investment. The Fund does not use any protection for future market performance, so you may lose all or part of your investment

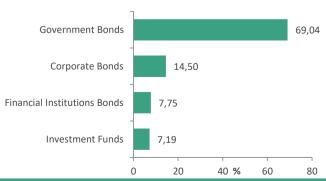
# ### Infond Obvezniški - EUR 12,50 12,00 11,50 11,00 10,50 10,50



### Asset allocation

# Bonds 91,29 Open-end investment funds 7,19 0 20 40 % 60 80 100

### **Sector allocation**





SAVA INFOND, DRUŽBA ZA UPRAVLJANJE, D.O.O.

Ulica Eve Lovše 7, 2000 Maribor

+6,62%

+26,95%

ISIN

+64,97%

### Infond Umbrella Fund

# Infond Razviti trgi, developed markets equity subfund

### **Investment policy**

Infond Razviti trgi is an equity subfund of the Infond Umbrella Fund. It invests a minimum of 80% of its net assets in equities issued by companies anywhere in the developed world with

As a product aligned with Article 8 of the SFDR Regulation, it promotes environmental and social characteristics, considering that the companies it invests in adhere to good governance practices. The sub-fund is not obligated to invest in sustainable investments under the SFDR and will not include investments that consider the EU criteria for environmentally sustainable

### Total Net Assets (EUR) Initial charge Redemption fee Management fee Inception date economic activities.

Fund overview as at 30.05.2025
SI0021400179
€19,88
114.929.274€
max. 3%
0%
2,25%
01.09.2004

### Suitable for

The subfund is suitable for investors who are willing to assume higher risk and invest over the

Top 10 Holdings as at 30.05.2025	ISIN	%
MICROSOFT	US5949181045	4,95
NVIDIA	US67066G1040	4,15
AMAZON	US0231351067	3,50
APPLE	US0378331005	3,08
ALPHABET	US02079K3059	2,86
META PLATFORMS INC	US30303M1027	2,61
BROADCOM	US11135F1012	2,60
JPMORGAN CHASE	US46625H1005	2,23
SALESFORCE	US79466L3024	1,87
ISHARES MSCI CANADA ETF	US4642865095	1,66

### The summary risk indicator

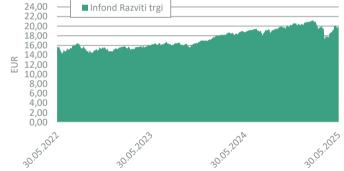
Net asset value (NAV)



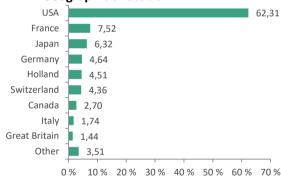
The risk indicator is based on the assumption that investor holds the fund for at least 5 years. The summary risk indicator is a guide to the level of risk of this product compared to other products. It shows how likely it is that the product will lose money because of movements in the markets or because we are not able to pay you.

We have classified the fund as 4 out of 7, which is a medium risk class. The summary risk indicator is based on an estimate of the magnitude of fluctuations in the value of the asset unit. Depending on the fund's operations in the future, the summary risk indicator may change. The lowest category does not mean a risk-free investment. The Fund does not use any protection for future market performance, so you may lose all or part of your investment.

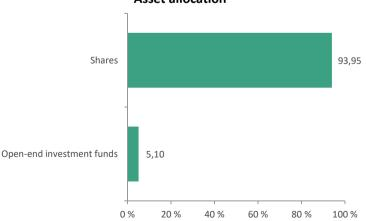
### **Fund Performance**



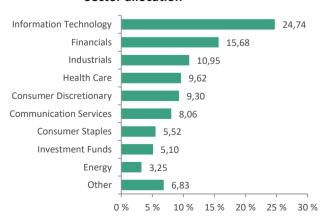
### **Geographic allocation**



### Asset allocation



### Sector allocation





SAVA INFOND, DRUŽBA ZA UPRAVLJANJE, D.O.O.

Ulica Eve Lovše 7, 2000 Maribor

+6,26%

+32,50%

+70,98%

### Infond Umbrella Fund

# Infond Select, developed market equity subfund

### **Investment policy**

Infond Select is a global equity subfund of developed markets. The subfund has no sectoral limitation. Its assets are invested in a focused portfolio of between 25 and 40 high quality business that are potentially positioned for long-term growth. As a product aligned with Article 8 of the SFDR Regulation, it promotes environmental and social characteristics, considering that the companies it invests in adhere to good governance practices. The sub-fund is not obligated to invest in sustainable investments under the SFDR and will not include investments that consider the EU criteria for environmentally sustainable economic activities.

### Suitable for

The subfund is suitable for investors who are willing to assume higher risk and invest over the long term.

Top 10 Holdings as at 30.05.2025	ISIN	%
MICROSOFT	US5949181045	5,81
META PLATFORMS INC	US30303M1027	4,82
AMAZON	US0231351067	4,61
NVIDIA	US67066G1040	4,31
ALPHABET	US02079K3059	3,92
BROADCOM	US11135F1012	3,68
SALESFORCE	US79466L3024	3,63
GENERAL ELECTRIC	US3696043013	3,55
BLACKROCK	US09290D1019	3,43
PINTEREST	US72352L1061	3,40

	Fund o
ISIN	
Net asset value (NAV)	
Total Net Assets (EUR)	
Initial charge	
Redemption fee	
Management fee	
Inception date	

Fund overview as a	t 30.05.2025
SI	0021400344
	€27,14
	29.010.947 €
	max. 3%
	0%
	2,25%
	01.08.2007

### The summary risk indicator

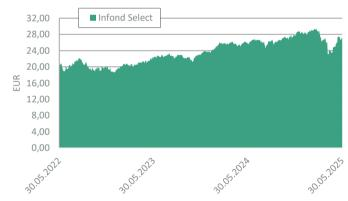


The risk indicator is based on the assumption that investor holds the fund for at least 5

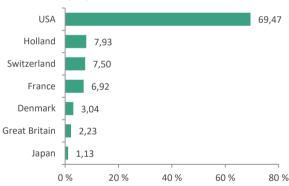
The summary risk indicator is a guide to the level of risk of this product compared to other products. It shows how likely it is that the product will lose money because of movements in the markets or because we are not able to pay you.

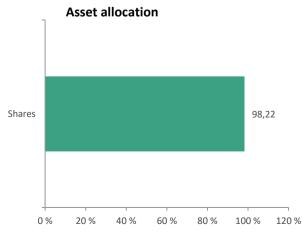
We have classified the fund as 4 out of 7, which is a medium risk class. The summary risk indicator is based on an estimate of the magnitude of fluctuations in the value of the asset unit. Depending on the fund's operations in the future, the summary risk indicator may change. The lowest category does not mean a risk-free investment. The Fund does not use any protection for future market performance, so you may lose all or part of your investment.

### **Fund Performance**

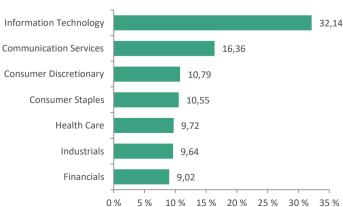


# Geographic allocation





### Sector allocation





SAVA INFOND, DRUŽBA ZA UPRAVLJANJE, D.O.O. Ulica Eve Lovše 7, 2000 Maribor

PERFORMANCE - 1 YR -**18,75%**  PERFORMANCE - 3 YR

-11,76%

PERFORMANCE - 5 YR

+68,79%

### Infond Umbrella Fund

# Infond Surovine in energija, equity subfund

### **Investment policy**

Infond Surovine in energija (Equity Subfund of Infond Umbrella Fund) invests primarily in common stocks and normally invests at least 80% of assets in securities of companies from sectors Energy and Materials, according to GICS classification.

The investment objective of the subfund does not include promoting environmental or social characteristics or sustainable investments, nor does it consider the EU criteria for environmentally sustainable economic activities. The subfund avoids investments in activities deemed harmful to society, such as thermal coal, tobacco, and operations related to controversial weapons.

### Suitable for

The subfund is suitable for investors who are willing to assume higher risk and invest over the long term.

Top 10 Holdings as at 30.05.2025	ISIN	%
EXXON MOBIL	US30231G1022	7,30
CHEVRON	US1667641005	5,92
LINDE	IE000S9YS762	5,36
AIR LIQUIDE	FR0000120073	5,27
CAMECO	CA13321L1085	5,22
BP PLC	GB0007980591	3,71
BHP GROUP	AU000000BHP4	3,11
ANTOFAGASTA	GB0000456144	3,04
RIO TINTO	GB0007188757	3,02
TOTAL	FR0000120271	2,98

	Fund overview as at 30.05.2025
ISIN	SI0021400500
Net asset value (NAV)	€13,54
Total Net Assets (EUR)	6.922.778 €
Initial charge	max. 3%
Redemption fee	0%
Management fee	2,25%
Inception date	03.10.2005

### The summary risk indicator

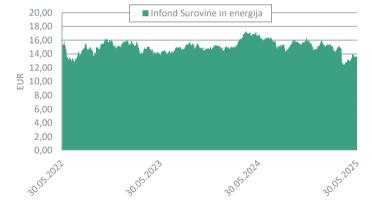


The risk indicator is based on the assumption that investor holds the fund for at least 5 years.

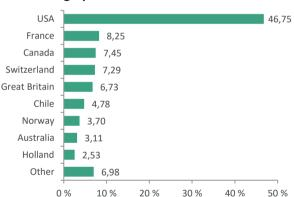
The summary risk indicator is a guide to the level of risk of this product compared to other products. It shows how likely it is that the product will lose money because of movements in the markets or because we are not able to pay you.

We have classified the fund as 6 out of 7, which is the second-highest risk class. The summary risk indicator is based on an estimate of the magnitude of fluctuations in the value of the asset unit. Depending on the fund's operations in the future, the summary risk indicator may change. The lowest category does not mean a risk-free investment. The Fund does not use any protection for future market performance, so you may lose all or part of your investment.

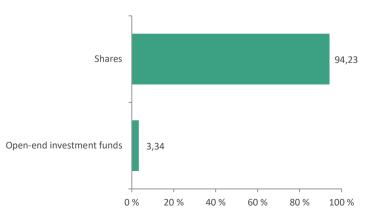
### **Fund Performance**



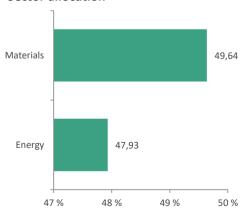
### **Geographic allocation**



### Asset allocation



### Sector allocation





SAVA INFOND, DRUŽBA ZA UPRAVLJANJE, D.O.O.

Ulica Eve Lovše 7, 2000 Maribor

Tel: 02 229 74 40, Fax: 02 229 74 89; E: info@infond.si

PERFORMANCE - 1 YR

+12,29%

+70,87%

+113,45%

### Infond Umbrella Fund

# Infond Tehnologija, equity subfund

### **Investment policy**

Infond Tehnologija, the equity subfund of the Infond Umbrella Fund, invests primarly in equities of companies from IT and IT related companies without geografical limitation. As a product aligned with Article 8 of the SFDR Regulation, it promotes environmental and social characteristics, considering that the companies it invests in adhere to good governance practices. The sub-fund is not obligated to invest in sustainable investments environmentally sustainable economic activities.

### Suitable for

The subfund is suitable for investors who are willing to assume higher risk and invest

Top 10 Holdings as at 30.05.2025	ISIN	%
NVIDIA	US67066G1040	9,03
BROADCOM	US11135F1012	8,90
SERVICENOW	US81762P1021	8,23
ARISTA NETWORKS	US0404132054	7,94
MICROSOFT	US5949181045	4,55
AMAZON	US0231351067	4,52
ASML HOLDING	NL0010273215	4,45
META PLATFORMS INC	US30303M1027	4,39
ALPHABET	US02079K3059	4,37
SALESFORCE	US79466L3024	4,21

	Fund overview as at 30.05.2025
ISIN	SI0021400914
Net asset value (NAV)	€142,47
Total Net Assets (EUR)	230.332.575 €
Initial charge	max. 3%
Redemption fee	0%
Management fee	2,25%
Inception date	01.10.2007

### The summary risk indicator

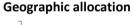


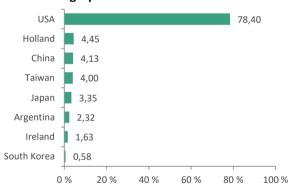
The risk indicator is based on the assumption that investor holds the fund for at least 5

The summary risk indicator is a guide to the level of risk of this product compared to other products. It shows how likely it is that the product will lose money because of movements in the markets or because we are not able to pay you.

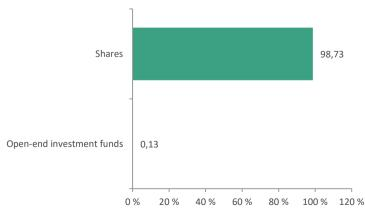
We have classified the fund as 5 out of 7, which is a medium-high risk class. The summary risk indicator is based on an estimate of the magnitude of fluctuations in the value of the asset unit. Depending on the fund's operations in the future, the summary risk indicator may change. The lowest category does not mean a risk-free investment. The Fund does not use any protection for future market performance, so you may lose all or part of your investment.

### **Fund Performance** ■ Infond Tehnologija 180,00 160,00 140.00 120,00 H 100,00 80,00 60.00 40,00 20,00 0.00

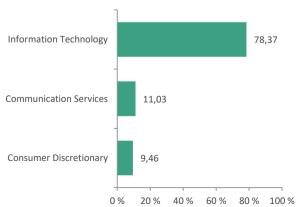




### **Asset allocation**



### Sector allocation





SAVA INFOND, DRUŽBA ZA UPRAVLJANJE, D.O.O.

Ulica Eve Lovše 7, 2000 Maribor

+10,39%

+21,03%

+31,91%

### Infond Umbrella Fund

# Infond Trgi v razvoju, equity subfund

### **Investment policy**

Infond Trgi v razvoju (Equity Subfund of Infond Umbrella Fund) invests primarily in equities of companies based in the Emerging markets, without sectoral limitation. The investment objective of the subfund does not include promoting environmental or social characteristics or sustainable investments, nor does it consider the EU criteria for environmentally sustainable economic activities. The subfund avoids investments in activities deemed harmful to society, such as thermal coal, tobacco, and operations related to controversial weapons.

### Suitable for

The subfund is suitable for investors who are willing to assume higher risk and invest

Top 10 Holdings as at 30.05.2025	ISIN	%
TAIWAN SEMICONDUCTOR	US8740391003	7,41
XIAOMI	KYG9830T1067	5,89
TENCENT HOLDINGS	KYG875721634	4,84
NASPERS	ZAE000325783	3,96
ISHARES MSCI TAIWAN INDEX FUND	US46434G7723	3,92
MERCADOLIBRE	US58733R1023	3,85
ICICI BANK	US45104G1040	3,55
MAKEMYTRIP	MU0295S00016	3,47
SAMSUNG	US7960508882	3,13
BANK OF CHINA	CNE1000001Z5	2,79



Fund overview as at 30.05.2025
SI0021400518
€29,52
34.056.606 €
max. 3%
0%
2,25%
03.10.2005

### The summary risk indicator



The risk indicator is based on the assumption that investor holds the fund for at least 5

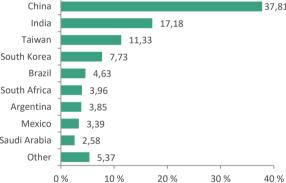
The summary risk indicator is a guide to the level of risk of this product compared to other products. It shows how likely it is that the product will lose money because of movements in the markets or because we are not able to pay you.

We have classified the fund as 5 out of 7, which is a medium-high risk class. The summary risk indicator is based on an estimate of the magnitude of fluctuations in the value of the asset unit. Depending on the fund's operations in the future, the summary risk indicator may change. The lowest category does not mean a risk-free investment. The Fund does not use any protection for future market performance, so you may lose all or part of your investment.

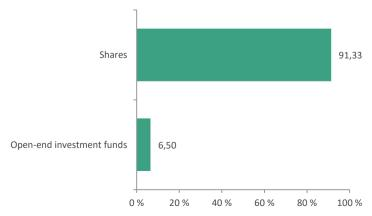
Geographic allocation

### **Fund Performance** 36.00 ■ Infond Trgi v razvoju 32.00 28,00 24,00 20,00 16,00 8,00 4,00 0,00

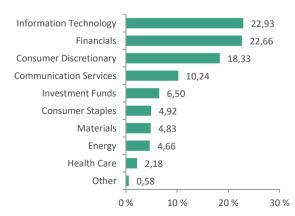
### India Taiwan South Korea Brazil South Africa Argentina Mexico Saudi Arabia Other



### **Asset allocation**



### Sector allocation





SAVA INFOND, DRUŽBA ZA UPRAVLJANJE, D.O.O. Ulica Eve Lovše 7, 2000 Maribor

+6,04%

PERFORMANCE - 3 YR

+28,71%

PERFORMANCE - 5 YR

+75,42%

### Infond Umbrella Fund

# Infond ZDA, equity subfund

### **Investment policy**

Infond ZDA invests mainly in the shares of companies with the registered office or predominant part of operations in United States of America. The fund has no sectoral limitation

As a product aligned with Article 8 of the SFDR Regulation, it promotes environmental and social characteristics, considering that the companies it invests in adhere to good governance practices. The sub-fund is not obligated to invest in sustainable investments under the SFDR and will not include investments that consider the EU criteria for environmentally sustainable economic activities.

### Suitable for

The subfund is suitable for investors who are willing to assume higher risk and invest over the long term.

Top 10 Holdings as at 30.05.2025	ISIN	%
NVIDIA	US67066G1040	6,22
MICROSOFT	US5949181045	4,72
AMAZON	US0231351067	4,53
APPLE	US0378331005	4,11
ALPHABET	US02079K3059	3,66
META PLATFORMS INC	US30303M1027	3,54
SERVICENOW	US81762P1021	2,52
JPMORGAN CHASE	US46625H1005	2,50
BROADCOM	US11135F1012	2,49
APPLIED MATERIALS	US0382221051	2,38



### The summary risk indicator



The risk indicator is based on the assumption that investor holds the fund for at least 5 years.

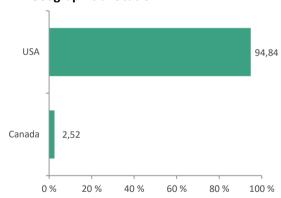
The summary risk indicator is a guide to the level of risk of this product compared to other products. It shows how likely it is that the product will lose money because of movements in the markets or because we are not able to pay you.

We have classified the fund as 5 out of 7, which is a medium-high risk class. The summary risk indicator is based on an estimate of the magnitude of fluctuations in the value of the asset unit. Depending on the fund's operations in the future, the summary risk indicator may change. The lowest category does not mean a risk-free investment. The Fund does not use any protection for future market performance, so you may lose all or part of your investment.

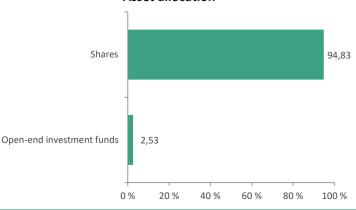
### **Fund Performance**



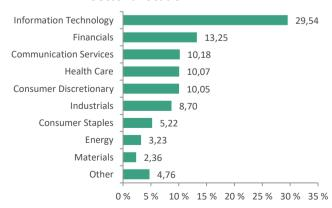
### **Geographic allocation**



### **Asset allocation**



### Sector allocation





SAVA INFOND, DRUŽBA ZA UPRAVLJANJE, D.O.O.
Ulica Eve Lovše 7, 2000 Maribor

PERFORMANCE - 3 YR

-10,41% -7,39%

DERECRMANCE - 5 VR

+13,57%

### Infond Umbrella Fund

# Infond Zdravstvo, equity subfund

### **Investment policy**

Infond Zdravstvo, equity subfund of Infond Umbrella fund invests mainly in the shares of sectorally limited portfolios of companies from the Healthcare sector (pharmaceuticals and biotechnology, medical equipment industry...).

As a product aligned with Article 8 of the SFDR Regulation, it promotes environmental and social characteristics, considering that the companies it invests in adhere to good governance practices. The sub-fund is not obligated to invest in sustainable investments under the SFDR and will not include investments that consider the EU criteria for environmentally sustainable economic activities.

### Suitable for

The subfund is suitable for investors who are willing to assume higher risk and invest over the long term.

Top 10 Holdings as at 30.05.2025	ISIN	%
ELI LILY & CO	US5324571083	7,95
BOSTON SCIENTIFIC	US1011371077	5,38
INTUITIVE SURGICAL	US46120E6023	4,97
ABBOTT LABORATORIES	US0028241000	4,34
ASTRAZENECA	GB0009895292	4,34
ROCHE HOLDING	CH0012032048	4,14
ABBVIE	US00287Y1091	3,88
UNITEDHEALTH	US91324P1021	3,76
NOVARTIS	CH0012005267	3,44
MERCK & CO	US58933Y1055	3,34



### The summary risk indicator



The risk indicator is based on the assumption that investor holds the fund for at least 5 years.

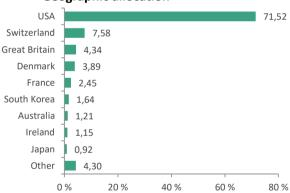
The summary risk indicator is a guide to the level of risk of this product compared to other products. It shows how likely it is that the product will lose money because of movements in the markets or because we are not able to pay you.

We have classified the fund as 4 out of 7, which is a medium risk class. The summary risk indicator is based on an estimate of the magnitude of fluctuations in the value of the asset unit. Depending on the fund's operations in the future, the summary risk indicator may change. The lowest category does not mean a risk-free investment. The Fund does not use any protection for future market performance, so you may lose all or part of your investment.

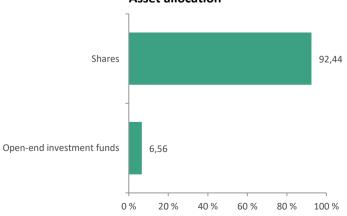
### Geographic allocation



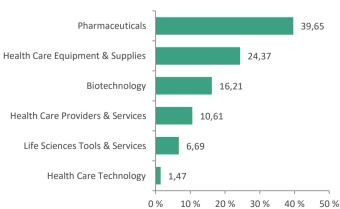
### Geographic allocation



### **Asset allocation**



### Sector allocation





SAVA INFOND, DRUŽBA ZA UPRAVLJANJE, D.O.O.

Ulica Eve Lovše 7, 2000 Maribor



Please refer to the Prospectus, including the management rules of the Infond Umbrella Fund, and the Key Investor Information Document of each subfund. All documents and information regarding the operations of the Infond Umbrella Fund subfunds are published on the website www.infond.si, under the presentation tabs of each individual subfund in Slovene language.

The subfunds included in the monthly report of the Infond Umbrella Fund are suitable for investors who plan to save in the fund for at least the recommended number of years, are willing to take on certain investment risks, and are aware of the possibility of loss of assets. The funds are intended for investors who have free financial resources and wish to diversify them into various forms of investments. Investors do not need specific knowledge and experience with mutual funds and financial markets to invest in the fund.

The subfunds of the Infond Umbrella Fund are actively managed. The performance is measured against the benchmark index, which is stated in the Key Investor Information Document of each subfund. The fund's investment portfolio is not constrained by the investment structure of the benchmark index, but part of the fund's investments often also constitute a part of the benchmark index.

Past performance does not perdict future returns. The maximum entry fees can reach up to 3%, and the maximum exit fees up to 3%. The mentioned fees reduce the displayed return. Future performance is subject to taxation which depends on the personal situation of each investor, and which may change in the future. What you will get will vary depending on how the market performs and how long you keep the investment. Sava Infond, družba za upravljanje, d.o.o., Ulica Eve Lovše 7, SI-2000 Maribor.

Tel.:+386 2 229 7440, Mail: info(at)infond.si, www.infond.si. Our languages of communication are Slovene, English and German.